# Design and Implementation of a Hotel Reservation Back-end Application with Customized Web Service Support

Ву

KYRIAKOS V. KALKANIS

## MASTER THESIS

# DEPARTMENT OF ELECTRICAL AND COMPUTER ENGINEERING SCHOOL OF ENGINEERING

## HELLENIC MEDITERRANEAN UNIVERSITY

2023



Supervising Professor:

Konstantinos Aivalis

## Dedication

I would like to dedicate my master thesis to my beloved grandfather Panagiotis Kalkanis.

# Acknowledgments

I would like to thank my supervisor Dr. Aivalis Konstantinos for the guidance he provided me during my master's thesis.

I would also like to thank my family for their support and advice throughout my studies. I would also like to thank Theodora and Manos.

#### Abstract

There is no doubt that technology is an integral part of our lives and directly affects our everyday life since it finds use in all fields of science and beyond. The internet and computers have aided people in many ways, including communication, education, entertainment, and other aspects of their lives. However, these are not the only ways technology can improve our lives.

Websites and mobile applications are important technological creations that, when combined with electronic devices, are the means by which people carry out their daily tasks and manage their businesses. Nowadays more and more people who own businesses resort to setting up websites or mobile applications in order to manage them more productively and effectively. In this way, technology gives people the opportunity to save time and money as they can manage everything through a single website or application. To put it differently, they don't have to worry about all those complex processes that used to be done manually.

In recent years, there has been a significant demand for the development of online applications in the hotel sector, which has benefited the economies of several countries as a result of tourism, and as a result, there is an increased demand.

In this master thesis, a Property Management System (PMS) for hotel management was designed and implemented using Spring Boot for the back end and AngularJS for the front end. The purpose of this master thesis is the creation of a web application that will simplify and speed up hotel management. More specifically, connected users depending on their role in the hotel will have access to specific parts of the application. The most important features of this web application are the reservation system, contract creation for tour operators, pricing, the display of some statistics with the help of charts, as well as the development of a customized web service that enables real-time communication between this PMS and a booking application for the online room selling.

## Σύνοψη

Δεν υπάρχει αμφιβολία ότι η τεχνολογία αποτελεί αναπόσπαστο κομμάτι της ζωής μας και επηρεάζει άμεσα την καθημερινότητά μας αφού βρίσκει χρήση σε όλους τους τομείς της επιστήμης και όχι μόνο. Η έλευση του διαδικτύου και των υπολογιστών έχει συμβάλλει καταλυτικά στην διευκόλυνση της ανθρώπινης επικοινωνίας, και στην εξέλιξη της εκπαίδευσης, της ψυχαγωγίας και γενικά σε κάθε πτυχή της ανθρώπινης ζωής. Ωστόσο, αυτοί δεν είναι οι μόνοι τρόποι με τους οποίους η τεχνολογία μπορεί να κάνει τη ζωή μας πιο εύκολη.

Μερικές πολύ σημαντικές πτυχές της τεχνολογίας είναι οι ιστοσελίδες και οι εφαρμογές για κινητά που σε συνδυασμό με ηλεκτρονικές συσκευές αποτελούν το μέσο με το οποίο οι άνθρωποι εκτελούν τις καθημερινές τους εργασίες και διαχειρίζονται τις επιχειρήσεις τους. Στις μέρες μας όλο και περισσότεροι άνθρωποι που έχουν επιχειρήσεις καταφεύγουν στη δημιουργία ιστοσελίδων ή εφαρμογών για κινητά προκειμένου να τις διαχειρίζονται πιο παραγωγικά και αποτελεσματικά. Με αυτόν τον τρόπο, η τεχνολογία δίνει στους ανθρώπους την ευκαιρία να εξοικονομήσουν χρόνο και χρήματα, καθώς μπορούν να διαχειριστούν τα πάντα μέσω μιας ιστοσελίδας ή εφαρμογής. Με άλλα λόγια, δεν χρειάζεται να ανησυχούν για όλες εκείνες τις περίπλοκες διαδικασίες που παλαιότερα γίνονταν χειροκίνητα.

Ένας από τους τομείς στους οποίους έχει σημειωθεί σημαντική ζήτηση για την ανάπτυξη διαδικτυακών εφαρμογών τα τελευταία χρόνια είναι ο χώρος των ξενοδοχείων, ο οποίος λόγω του τουρισμού έχει συμβάλλει θετικά στην οικονομία αρκετών χωρών .

Σε αυτή τη μεταπτυχιακή εργασία, σχεδιάστηκε και υλοποιήθηκε μια διαδικτυακή εφαρμογή PMS (Property Management System), για τη διαχείριση ξενοδοχείων χρησιμοποιώντας Spring Boot για το back end κομμάτι και AngularJS για το front end κομμάτι. Σκοπός της παρούσας διπλωματικής εργασίας είναι η δημιουργία μιας διαδικτυακής εφαρμογής που θα απλοποιεί και θα επιταχύνει τη διαχείριση ξενοδοχείων. Πιο συγκεκριμένα, οι συνδεδεμένοι χρήστες ανάλογα με τον ρόλο τους στο ξενοδοχείο θα έχουν πρόσβαση σε συγκεκριμένο περιεχόμενο της εφαρμογής. Οι πιο σημαντικές λειτουργίες αυτής της διαδικτυακής εφαρμογής είναι το σύστημα κρατήσεων, η δημιουργία συμβολαίων για τουριστικούς πράκτορες, η τιμολόγηση, η εμφάνιση στατιστικών στοιχείων με τη βοήθεια γραφημάτων, καθώς και η δημιουργία ενός customized web service που επιτρέπει την επικοινωνία σε πραγματικό χρόνο μεταξύ του συγκεκριμένου PMS με εφαρμογή booking για την πώληση δωματίων στο διαδίκτυο.

4

# Table Of Content

De	edica	ation		1	
Ac	Acknowledgments2				
Ał	Abstract				
Σύ	voų	νη		4	
Lis	st Of	f Tabl	les	. 10	
1	Int	rodu	ction	. 11	
	1.1	Syn	opsis	. 12	
	1.2	Mo	tivation	.13	
	1.3	Obj	ectives	.14	
	1.4	Out	line	. 14	
2	Ва	ckgro	ound	.16	
	2.1	Info	rmation And Communication Technologies (ICTs)	.16	
	2.2	E-to	purism	. 17	
	2.3	Pro	perty Management Systems (PMS)	.19	
	2	.3.1	Definitions	.19	
	2	.3.2	Technological Advancement	.19	
	2	.3.3	Features & Functionalities	.20	
	2	.3.4	Benefits Of PMS	.21	
	2	.3.5	Cloud–Based Vs Desktop–Based PMS	.22	
	2	.3.6	Main Modules of PMS	.23	
	2.4	Stat	e Of The Art Implementations	.24	
	2	.4.1	inroad Property Management System	.24	
	2	.4.2	Cloudbeds Property Management System	.24	
	2	.4.3	OPERA Cloud Property Management	.25	
	2	.4.4	Preno Hotel Management System	.25	
3	RES	SERVI	E_IT System Analysis and Design	.27	
	3.1	RES	ERVE_IT Textual Analysis	.27	
	3.2	Syst	tem Analysis	.28	
	3	.2.1	System Requirement Analysis and System Requirement Diagram	.28	
	3	.2.2	Backend Requirement Diagram	.31	
	3	.2.3	Frontend Requirement Diagram	.31	
	3	.2.4	Database Requirement Diagram	.32	
	3	.2.5	Role Requirement Analysis and Requirement Diagrams	.33	
	3	.2.6	Admin Requirement Diagram	.35	
	3	.2.7	Housekeeping Staff Requirement Diagram	.36	

	3.2.8 Bar / Restaurant Staff Requirement Diagram	37
	3.3 RESERVE_IT System Design	37
	3.3.1 System Component Diagram	38
	3.3.2 Use Case Diagram	39
	3.3.3 Sequence Diagrams	40
	3.4 Extended Entity Relationship Diagram (EER)	43
	3.5 Technologies used to develop RESERVE_IT	43
	3.5.1 AngularJS	44
	3.5.2 Spring Boot	44
	3.5.3 MySQL Database	45
4	Pilot Implementation	46
	4.1 RESERVE_IT Home Page	46
	4.2 Sign Up – Login Forms	47
	4.3 Admin Use Case Scenario	48
	4.3.1 Hotel Specifics Module	48
	4.3.2 Room Type Module	49
	4.3.3 Room Module	50
	4.3.4 Tour Operators Module	52
	4.3.5 Tour Contracts Module	53
	4.3.6 Reservation Module	57
	4.3.7 Check-In Operations Module	60
	4.3.8 Availability Module	65
	4.3.9 Additional costs for extra services	66
	4.3.10 Check Out Operations	67
	4.3.11 Check Out Tour Operators Board	70
	4.3.12 Statistics Module	71
	4.3.13 Customer Module	72
	4.4 Housekeeping Staff Use Case Scenario	72
	4.4.1 Housekeeping Module	72
	4.4.2 Room Status Update	73
	4.5 Bar / Restaurant Staff Use Case Scenario	73
	4.5.1 Room Module – Charge Additional Services	73
	4.6 User Profile	74
5	Customized Web Service	75
6	Conclusion And Future Work	80
	6.1 Conclusion	80

6.2 Future Work	80
References	82

# List of Figures

Figure 1 ICT Basic Components	17
Figure 2 PMS Options	21
Figure 3 System Requirement Diagram	30
Figure 4 Backend Requirement Diagram	31
Figure 5 Frontend Requirement Diagram	32
Figure 6 Database Requirement Diagram	33
Figure 7 Admin Requirement Diagram	36
Figure 8 Housekeeping Staff Requirement Diagram	37
Figure 9 Bar / Restaurant Staff Requirement Diagram	37
Figure 10 System Component Diagram	38
Figure 11 System Use Case Diagram	39
Figure 12 Admin Sequence Diagram (a)	40
Figure 13 Admin Sequence Diagram (b)	41
Figure 14 Housekeeping Staff Sequence Diagram	42
Figure 15 Bar / Restaurant Staff Sequence Diagram	42
Figure 16 EER Diagram	43
Figure 17 Database Connection & Hibernate	45
Figure 18 Home Page	
Figure 19 Sign-Up Form	47
Figure 20 Log-In Form	47
Figure 21 Hotel Specifics Module (Add Hotel Specifics)	
Figure 22 Edit Hotel Specifics	
Figure 23 Update Hotel Specifics	
Figure 24 Create Room Types	
Figure 25 Room Type Added Successfully	
Figure 26 Room Types List	
Figure 27 Create Rooms From	
Figure 28 Room Form Completion	
Figure 29 Room List	
Figure 30 Tour Operator Creation	
Figure 31 Tour Operator List	
Figure 32 Error Creating Tour Operator	
Figure 33 Tour Contract Creation	
Figure 34 Tour Contracts List	
Figure 35 Add Contract Types to A Contract	
Figure 36 Contract Room Type CRUD Functions	
Figure 37 Self Hotel Add New Contract	
Figure 38 Self Contract Add Room Type	
Figure 39 Update Contract	
Figure 40 Error Creating Contract With Same Or Overlapping Dates	
Figure 41 Error Creating Contract With Same Or Overlapping Dates	
Figure 42 List Of Reservations	
Figure 43 Add Reservation Types to A Reservation	
Figure 44 View Reservation Types	
Figure 45 There is no corresponding contract error message	
Figure 46 There is no availability for given dates error	
TISULE TO THELE IS NO AVAILABILITY TO SIVELLAGES ENDI	

Figure 47 Check-In Board	61
Figure 48 Arrival Room Types	61
Figure 49 Check-In Customer Form	62
Figure 50 Complete Check-Ins	62
Figure 51 Arrival Status Changed From Pending To Checked In	63
Figure 52 View Check-Ins Per Room Type	63
Figure 53 Daily Charge Has Not Carried Out	64
Figure 54 Successful Daily Charge	64
Figure 55 Incomplete Daily Charge	64
Figure 56 Overbooking	65
Figure 57 Availability By Room Type	65
Figure 58 Availability By Room Number	66
Figure 59 Charge Additional Costs	66
Figure 60 Check-Out Board	67
Figure 61 View Reservation Types To Check Out	67
Figure 62 List Of Rooms To Check Out	68
Figure 63 Preview Receipts	68
Figure 64 Expenses Preview & Checkout	69
Figure 65 Checked Out Reservations	69
Figure 66 Extra Services & Overnight Stays Receipts	70
Figure 67 List Of Tour Operators To Check-Out	70
Figure 68 Full Payout	71
Figure 69 Revenue Per Month And Year Statistic	71
Figure 70 Visitors Per Month And Year Statistic	
Figure 71 Customer Module	72
Figure 72 Housekeeping Module	72
Figure 73 Update Room Status	73
Figure 74 Extra Service Charge On Room And Customer	
Figure 75 User Profile	74
Figure 76 Get Availability Endpoint	75
Figure 77 Save Reservation Endpoint	76
Figure 78 Available Hotels Booking System	76
Figure 79 Available Rooms Of Hotel Booking System	77
Figure 80 Payment Booking System	77
Figure 81 Successful Reservation Booking System	77
Figure 82 List of Reservations	78
Figure 83 View Reservation Types	78
Figure 84 Architecture of customized web service support	79

# List Of Tables

Table 1 System Requirement List	30
Table 2 System Requirement List Based On Different System Roles	35

## 1 Introduction

Nowadays, there is no doubt that technology has made our lives more comfortable. It is almost impossible to think what our lives would be like without it since it has had a significant impact on every sector. The most important sectors that have been positively affected by the advent of technology are medicine, education, the economy, automobile industries, agriculture, and many more. Computers, laptops, tablets, smartphones, and in general anything connected to the internet that can be used as a medium so that we can not only search for any information we want but also use it to make our lives easier by automating what was previously done manually are examples of technological achievements.

With the development of the Internet and the World Wide Web (WWW), the way people interact, work, communicate and learn has changed and thus their lives have changed to a huge extent. Now using an electronic device and having an internet connection anyone can access a huge amount of information. Every day we access websites, web applications, and mobile applications in order to see and interact with the content we are interested in.

When World Wide Web (WWW) was created, the first stage of web growth was Web 1.0. In Web 1.0, static web pages were created for readers and thus the sharing of information on the internet began. Of course, the functions that could be performed were much simpler than they are today. Some of these functions were exchanging e-mails, playing music, and reading the news. There was no interaction and contribution with the content but for website owners back then it was sufficient that they could share content with their readers. Then in Web 2.0 people could interact with each other, share content freely either on blogs or social media, shop online, play, get educated, etc. That's when the internet's background changed. Some of the most well-known types of web applications that we encounter in our daily lives are audio, e-learning, games, e-mail, e-commerce, blogging, communication, collaboration, etc. Some examples of well-known Web 2.0 applications are Facebook, TouTube, Flickr, Wikipedia, and Scribd. Web 3.0 is a new era where it is still in progress, in which the semantic web combined with artificial intelligence transforms the web into a database. So computers will be able to perceive as well as analyze human requests and respond accurately [1].

Compared to desktop applications, web applications are preferred for several reasons and web 2.0 applications will eventually replace them entirely. The main reason is that, unlike desktop applications which depend on the operating system and the capabilities of

11

the electronic device they run on, web applications can be used by older, newer, slow, and fast electronic devices [2].

As the tourism industry evolves, there is a significant demand for the creation of systems that will facilitate both the tasks of the hotel staff and the customers themselves since all processes will be carried out without unnecessary delays compared to the traditional way used in earlier years. These systems are called Property Management Systems (PMS) and the flow they follow is the continuous exchange of information in a continuous process within an organization [3][4]. The main benefit of these systems is that the information is shared among staff members according to their role so that everyone is informed about the tasks they have to perform. Another advantage of such systems is the easy management of rooms, reservations, and invoicing. Some well-known PMS are Opera Enterprise solution, Micros Fidelio, and Amadeus PMS. At the same time, it is of utmost necessity for hotel owners to ensure that all of their hotel rooms are fully booked. Therefore, the interconnection and continuous communication of PMS systems with distribution channels used for renting rooms such as Booking.com, Expedia.com, etc. is of paramount importance.

PMS systems are nowadays of vital importance and a real necessity for hotels since in many cases their survival is based on them as well as maintaining their market share [5-8]. It is important to mention that during the COVID-19 pandemic, there was and continues to be a draw in hotel human resources, resulting in hotel under-functionality [9]. Therefore, the development of PMS systems is a one-way street, since with their use the work of the hotel staff is automated using computers, mobile devices, and tablets that would otherwise have to be done in person, thus avoiding contacts, and protecting them from getting sick [10].

Consequently, PMS systems can be used as a powerful tool for the proper operation and management of hotel accommodations, optimizing and automating tasks that were done traditionally in the past years. In the context of this master thesis, we will deal with the design and development of a PMS web application for the management of hotel accommodations as well the implementation of an API for the communication of the PMS with channel managers for booking rooms from other booking engines.

## 1.1 Synopsis

PMS web applications are extremely useful for the proper management of hotels since the information is shared directly within the hotel and all staff remains informed of any changes. This results in the orderly operation of the hotel since all work is carried out immediately and without any of the troubles that existed in previous years. There is no doubt that the internet is both a daily necessity and a means to carry out our daily work activities. Nowadays, we all have access to mobile devices such as tablets, laptops, and mobile phones. So there is a need for cloud web applications that make our everyday life easier. Compared to desktop applications, cloud-based applications are preferred because all support is provided online directly and does not need a connection to a server located within the hotel. Furthermore, their cost is lower, there is no need to install extra software on the devices that use the application, and it can be accessed from any device with an internet connection. Their main positive features are Cost Containment, Immediacy, Availability, Scalability, Efficiency, and Resiliency [11].

In this master thesis, we will deal with the creation of a responsive web application PMS (Property Management System) with Customized Web Service Support through which hotel owners will be able to register in order to manage their hotels in a fast and optimal way and also to book their hotel rooms through other booking engines. The system is divided into 2 parts: the back-end is built with the help of a Java framework called Spring. The other part is the front-end which was built with the help of AngularJS which is a JavaScript framework but also with the help of other libraries provided by node.js. The database used to store and access the data is the MySQL database, while for its interface with the back-end part, the Hibernate Framework was used, which connects the objects created by the object-oriented Java programming language to relational database tables. For their continuous communication, the back-end part communicates with the database when it receives requests from the front-end through endpoints (Rest APIs) and responds accordingly.

## 1.2 Motivation

The motivation for completing my master thesis was the development of a responsive PMS web application that will allow hotel owners and their staff to manage the tasks included within the accommodation. Also, with the use of a Rest API, hotels will be able to book their rooms through other booking engines, for example, Booking.com and Expedia.com. My influence is the use of new and modern technologies such as Spring boot and AngularJS which are Java and JavaScript frameworks respectively. My main goal is my involvement with full-stack web development as well as the trends of new technologies used for this purpose. This PMS system will help its users to automate and oversimplify tasks within the hotel compared to outdated ways they used in the past years.

# 1.3 Objectives

As has already been mentioned, in this master thesis we will deal with the design and implementation of a Property Management System (PMS) which aims to help the hotel staff to complete all the tasks required for the proper management of the hotel. In more detail, a hotel member can register as either an admin to gain access to all dashboard features or as a hotel staff to gain access to certain but not all of the system's features. An administrator has the authority to create room types and rooms, make bookings, create new contracts for tour operators, access room and customer information, view statistics, have full access to personal customer charges (such as bar expenses), overnight stays, etc. On the other hand, users with hotel staff rights have access to information about rooms, such as whether or not a room needs to be cleaned, and lastly, users with bar/restaurant staff privileges can charge the customers' accounts for any additional hotel services.

Regarding the source code of the master thesis, it is open source and anyone can find the source code for both Back-end and Front-end on my GitHub <u>profile</u>. The way I worked on my master's thesis was straightforward. First, the system requirements were determined for the implementation of the backend and database creation, then some mockups for the front-end part of the application followed, and finally, the design and implementation of the system took place. Throughout the preparation of my master's thesis, I had the support, resources, and facilities required to fulfill it.

## 1.4 Outline

The master thesis is divided up into the following list of sections, each of which includes a brief description.

**Section 1**: *Introduction*. This section covers the impact of technology on our lives throughout history, including the Internet, the World Wide Web (WWW), websites, and web applications, as well as the significance of property management systems (PMS) in the hotel industry. In addition, the Synopsis, Motivations, Objectives, and Outline of this master thesis are also included.

**Section 2**: Background. This section covers the theoretical background of property management systems (PMS). More specifically, the concepts of ICTs and E-Tourism are analyzed, as well as their impact on the hotel industry. The comparison between cloud-

based and desktop PMS is followed by an analysis of terminology, technological advancements, benefits, and characteristics of Property Management Systems.

**Section 3:** *RESERVE\_IT System Analysis & Design.* This section covers the architectural design of the system. The system analysis and design, system and role requirements, and several diagrams, including requirement diagrams, component diagrams, sequence diagrams, use case diagrams, and EER diagram, are all covered in further detail. Furthermore, the technologies used in the implementation of the project are also mentioned and analyzed.

**Section 4**: *Pilot Implementation*. This section introduces the application developed for the requirements of this master's thesis. More specifically, the application's functionality scenarios are presented depending on the various user roles that have privileges to use the application.

**Section 5**: *Customized Web Service*. In this section, the customized web service support provided for the communication and sale of rooms will be analyzed. More specifically, the communication protocol that was created for continuous communication and booking rooms through a booking application will be discussed.

**Section 6:** Conclusion And Future Work. The last section covers the results and future work of this master's thesis.

## 2 Background

As previously stated, the development of a Property Management System (PMS) for hotels will be the focus of this master thesis. In this section, we will deal with the theoretical background of this work. Some terms and technologies that have contributed significantly to the hotel industry will be discussed and are worth mentioning. First, we will review the benefits that information and communication technologies (ICTs) have contributed to the hotel industry through other research. Then, we will deal with the term E-Tourism and then there will be a discussion about state-of-the-art implementations concerning hotel management systems.

## 2.1 Information And Communication Technologies (ICTs)

There is no doubt that information and communication technologies (ICTs) have contributed positively to the operation of both the tourism sector and the hotel industry [12], leading to large changes and offering great opportunities in terms of the evolution of the hotel and tourism industry [13]. As a consequence, hotels have made significant investments in ICTs [14] to satisfy both their management and organizational needs as well as those of their customers [15].

According to [16], the term "ICTs" refers to technologies that combine Internet Technology (IT) with fast communication links that transmit sound, video, and data, while also this term refers to telecommunication services combined with hardware and software devices that are used to store, protect, alter, send and transmit data and information [17]. ICTs are split into two categories, according to a work: (1) Information and Communication Infrastructure (ICI), which deals with telecommunications systems and networks, and (2) ICT services, such as audio, internet, and e-mail combined with hardware and software for storing, processing, and displaying data [18]. The fundamental components of ICT are depicted in Figure 1 below, and as can be seen, these components are directly connected to the definitions of ICT provided above.



Figure 1 ICT Basic Components [18]

Despite being used in the hotel industry since the late 1970s, ICT technologies like reservation systems haven't played a significant role or made a great impact until the early 1990s [19]. Numerous researchers concur that countries adopting ICTs can experience considerable financial benefits [20]. Many European and American hotels have seen significant revenue benefits thanks to the following systems - (ICT technologies):

- PMS (Property Management System)
- CRS (Computer Reservation System)
- ERP (Enterprise Resource Planning)
- CRM (Customer Relation Management)
- SCM (Supply Chain Management)
- KMS (Knowledge Management System)
- OAS (Office Automation System)

It is also worth mentioning that, according to various studies, third-world countries have been negatively affected in terms of the hotel sector either due to the lack of guidance for the implementation of ICTs or due to the lack of organizational methods [21][22]. As a result, modern ICT adoption is crucial for the hotel business, both in terms of economy and organization as well as customer service.

## 2.2 E-tourism

Thanks to the digitalization of traditional tourism, which arose to fill many demands in

Master Thesis – Kalkanis Kyriakos

the hotel, tourism, and travel sectors, e-tourism is now a reality and not something that will happen in the near future. The term "e-tourism" is a reasonable addition to the already existing terminology such as "e-business", "e-commerce", "e-marketing" and "e-service" due to the global growth in tourism and the needs appearing in the hotel industry. The concept of tourism combined with the letter "e" stands for the economic benefits that can bring to both the hotel and travel industry as a consequence of the rapid development of tourism, in the digital era we live in. Of course, here it is worth mentioning the importance of technology and the Internet, which in combination with hotel-tourism systems can have a substantial positive impact on the economy, management, and the organization of the hotel industry [23].

The term "e-tourism" combines the ICTs discussed in the previous subsection with advances in technology and of course the use of the internet. According to [24] e-tourism is defined as a combination of ICT technologies that aims to build and maintain business relationships in the tourist and travel sectors through the Internet in order to provide services to customers. Based on another research, the term "e-tourism" is part of "e-commerce" and is defined as the provision of software and other systems for the easiest and fastest booking, which is something that involves both the hotel and travel sectors [25]. The definition that is mentioned most frequently, however, refers to the digitalization of classical tourism processes and service delivery in the catering, hotel, travel, and tourism industries [26]. In the same study, the term "e-tourism" concerns all business-related processes, including e-commerce, e-marketing, e-accounting, and procedures for e-strategy, e-planning, and e-management in all areas of the travel and tourism industry, including transportation, leisure, tour operators and travel agencies.

The systems that have benefited the hotel and tourism industries are numerous. The most well–known systems are OTAs (Online Travel Agency Systems) Booking.com, Expedia.com, etc, which, either exclusively or through social media advertising such as Facebook, or by directing users to hotel websites, can assist customers in making bookings and assist hoteliers in "selling" rooms [27]. Additionally, systems that are available to customers for direct communication with tour operators are included in the literature, and they benefit both the tourism and travel industries [28].

The digitization of the traditional tourism, hotel, and travel sector with the help of technology has contributed significantly to the e-business industry and has benefited both consumers and the abovementioned industries by saving time and automating manual tasks.

18

## 2.3 Property Management Systems (PMS)

## 2.3.1 Definitions

With the increase in tourism and therefore visitors the need to create systems to manage, organize and assign tasks to staff in an optimal and automated way is constantly increasing. The most common type of hotel management system is called a Property Management System (PMS), which is defined as the collection of software and applications that directly address the front office and back office operations of a hotel, such as room status, housekeeping, reservation management, accounting, check-in, and check-out, etc. [29]. Another definition that emerges from the literature is the continuous exchange of information in a continuous process within an organization [3][4]. According to a more general definition, PMS is a collection of computer software and hardware components used to manage a hotel [30]. A PMS system is thus a hotel's "brains" and the primary data infrastructure for reservations, revenue, visitors, etc.

### 2.3.2 Technological Advancement

The first Property Management System (PMS) was available on the market in the 1980s, even though the concept first surfaced in the 1970s [31]. Initially, this technology was only utilized to order meals and drinks for hotel guests as well as handle front desk duties. Despite the fact that many years have passed since then, the primary goal of PMS continues to be the delegation of duties to staff as well as the automation and optimization of internal hotel procedures that were previously carried out in the antiquated manual way.

Of course, when these systems were first established, people were not satisfied because the technology was unstable and antiquated. Also, there were a number of delays every time the system required to add any new capability. Another drawback is that back then, hoteliers couldn't afford a PMS due to the high cost. However, over time and with the advancement of technology that comprises both hardware and software, all these issues were resolved, leading to the exceptional functions that are now present in these systems[32].

Some other alternatives that have been used besides the PMS are the use of paper where one can note the reservations and of course, it is an outdated method as well as the use of Microsoft Excel to note reservations, check-ins, check-outs, creating statistics with the help of graphs, etc. [33][34]. The above is the consequence of either a lack of knowledge or financial resources to build a PMS [34]. Undoubtedly, with the advancement of technology, Property Management Systems have evolved, and become more modern, they now have more functions than older systems and of course, they are in the cloud where they can be accessed from many mobile devices at the same time for continuous communication and assigning tasks to staff inside the hotel [11].

## 2.3.3 Features & Functionalities

One of the crucial ICT systems assisting the operations of the hotel industry is the PMS and its features and functionalities vary across Property Management Systems [4][33]. The most common functions that these systems have are the following [33] :

- Booking Management
- Check-in and Check-out of guests
- Customer data handling
- Management of front desk operations
- Management of back-office operations
- Channel management
- Housekeeping management
- Revenue management
- Reporting and Analytics
- Order and Service management

These systems are developed and delivered to the end customer as modules so that they can be easily modified and additional features added as needed [4]. These extra features can support sector-specific activities, like revenue management at a basic level, as well as general business operations like payment system integration, human resources, and business intelligence applications. They can also support the management of extra facilities that the establishment provides, like a restaurant, bar, and workout facilities. Many options and features can be added to a PMS system, as seen in Figure 2 below.

As a result, it is simple to implement new functionalities into the PMS system each time, simplifying the work of the employees since more information flows within the hotel and its various departments and there is better communication and organization.

MARKETING AND SALES	
Client file	<ul> <li>Travel agent</li> </ul>
<ul> <li>Direct mail</li> </ul>	<ul> <li>Meeting room information</li> </ul>
<ul> <li>Guest history</li> </ul>	
NIGHT AUDIT	
<ul> <li>Room and tax posting</li> </ul>	<ul> <li>Various operational report</li> </ul>
ACCOUNTING	
<ul> <li>Accounts payable</li> </ul>	<ul> <li>Payroll</li> </ul>
<ul> <li>Accounts receivable</li> </ul>	<ul> <li>Profit-and-loss statement</li> </ul>
<ul> <li>General ledger</li> </ul>	<ul> <li>Balance sheet</li> </ul>
HUMAN RESOURCES MANAG	GEMENT
<ul> <li>Personnel files</li> </ul>	<ul> <li>Time and attendance</li> </ul>
ELECTRONIC MAIL	
SECURITY	
RESERVATIONS	
<ul> <li>Room availability</li> </ul>	<ul> <li>Yield management</li> </ul>
FRONT DESK	
Check-in	<ul> <li>Guest credit audit</li> </ul>
<ul> <li>Room status</li> </ul>	<ul> <li>Advance deposits</li> </ul>
<ul> <li>Postings to guest ac- counts</li> </ul>	Cashier
CALL ACCOUNTING	
<ul> <li>Guest information</li> </ul>	<ul> <li>Phone call posting</li> </ul>

### HOUSEKEEPING

· Room status

Figure 2 PMS Options [30]

## 2.3.4 Benefits Of PMS

The use of PMS as a result of technological development has brought many advantages to the hotel industry and hoteliers. These advantages are shown below [11][30][36]:

- Improvements to check-in and check-out procedures
- Data storage in a repository
- Data security
- More effective revenue management
- Increased effectiveness of housekeeping
- Better management of customer data
- Communication between the various departments and employees
- Increased visitor experience
- Enhanced productivity of employees

### 2.3.5 Cloud–Based Vs Desktop–Based PMS

There is no doubt that with the evolution of hardware, software, and networks our lives have changed significantly. In our daily life, apart from computers, we also use devices such as smartphones and tablets and we are becoming more and more dependent on the internet. Nowadays for any task, we need we move to a digital environment to carry it out. Of course, this is not only the way our everyday life works but also the way the business sector works. An important IT innovation is the cloud, which is essentially the storage of information in a digital environment. The IT textbook drawings that represented distant environments (the Internet) as cloud images in order to hide the complexity that lay behind them are most likely where the term "cloud" came from [35]. The cloud is crucial for Property Management Systems, and the hotel industry will undoubtedly benefit much from this innovation. The following are some benefits of PMS cloud applications over PMS desktop applications [11][36]:

- Lower cost
- No need to install extra software on devices
- Accessible from any device with an internet connection
- Instant online support
- No need to connect to a server located within the hotel
- PMS is directly connected to online reservations
- Easier to implement new features
- Higher data security
- No need for extra hardware
- Easier integration with OTAs and channel managers

Considering everything mentioned above, PMS cloud technology is a solid and reliable option for hotels. Although most hotels have moved to cloud technology for PMS, many are still using desktop PMS. So it is up to each hotelier which of the two types of application he will choose for his business. Of course, it makes sense that using cloud technology would make hotels, especially small ones, which are frequently operated by their owners, more profitable because they wouldn't require more equipment or a separate IT staff for maintenance.

#### 2.3.6 Main Modules of PMS

The automatic execution of the everyday tasks of hotel staff is made possible using modules provided by property management systems. These modules enable the hotel's front desk and back office to optimize and automate all of their current duties. The four primary modules—1) Reservation, 2) Room, 3) Guest Account, and 4) General—are examined below [4]:

#### **Reservation Module**

The reservation module keeps track of information about the room status, check-in and check-out dates (date and time), room type, meal plans, and as a result, it's the most fundamental component of a PMS. The front desk is always aware of the availability of rooms as well as the status of reservations, such as whether they have been checked in, checked out, canceled, or pending, thanks to this module. Furthermore, the algorithm used to determine the availability of each type of accommodation on the hotel website when guests want to make a reservation requests the reservation module. Last but not least, the reservation module also stores and manages reservations from OTAs linked to the PMS.

#### Room Module

The room module is responsible for creating a room which includes room number and type. It also provides information about the state of the room which is very useful for housekeeping. It communicates directly with the reservation module for information such as room type and availability and assists the front desk in maintaining reservations. The room module also correlates the data needed for customer details at check-in and check-out.

#### Guest Account Module

The Guest account module maintains information about the guests' expenses during their stay, such as bar, restaurant, gym, etc. This module keeps track of the amount that each customer has been charged at any point throughout their stay and based on the information it maintains, useful statistical reports are extracted.

#### General Module

The general module can be used for human resources payments, assignment of tasks as well as evaluate their performance. It is a general-purpose module that could be used to include a variety of functionalities, including energy-efficient systems and the automatic door shutting.

## 2.4 State Of The Art Implementations

In this sub-section, state-of-the-art Property Management Systems will be reported which were obtained through research on the well-known Google Scholar search engine. More specifically, the basic elements of current Property Management Systems will be mentioned. These Property Management Systems are:

- inroad Property Management System [37]
- Cloudbeds Property Management System [37][39][40]
- OPERA Cloud Property Management [38] [39]
- Preno Hotel Management System [38][40]

It is worth mentioning that the examination of the above systems contributed to the definition of the requirements of the Property Management System of this master thesis since the basic characteristics that a modern Property Management System must meet were identified.

The above Property Management Systems found through research are all cloud-based and offer several features. In addition to the common features such as check-in, check out and reservations, most of them allow the interface with third-party applications and wellknown travel agents. These systems can be found online and offer a free trial period.

### 2.4.1 inroad Property Management System

The innRoad is a property management system including hotels, motels, resorts, Bed and Breakfast (B&Bs), lodges, and campgrounds. It offers a cutting-edge user interface (UI) and is totally adaptable to all screen sizes. This cloud-based solution is made to respond to all staff activity in a hotel. This cloud-based solution is made to respond to all staff activity in a hotel. Some of the features it has are check-in/out, automated email sending to customers before arrival and after departure, room cleaning management, automatic production of housekeeping reports, room and sales payment per channel, room forecast, etc. It also provides the interface with well-known travel agents such as Expedia, Booking, Airbnb, etc.

#### 2.4.2 Cloudbeds Property Management System

Cloudbeds is a very popular web-based property management system suitable for small to midsize hotels, holiday rentals, and hostels. It supports mobile devices and has a very modern user interface. It allows individual hotel staff to connect by giving them different access rights depending on their role. Its main feature is the drag-and-drop calendar it has for transferring, creating, and modifying bookings. It also dynamically modifies the availability depending on the changes as it also allows the modification of overnight prices for their automatic publication in well-known travel agencies such as Booking, Expedia, etc. It also provides an interface with Facebook, the most famous social medium for direct room booking. A booking's creation, modification, cancellation, relocation, or adjustment can also always be seen by the hotel staff. Finally, it generates daily reports either automatically or manually, including financial information.

#### 2.4.3 OPERA Cloud Property Management

OPERA Cloud is a Property Management System created by Oracle Hospitality that provides solutions in the hospitality industry. This PMS is cloud-based and can be accessed from any device. It offers tools for enhancing regular operations in hotels of all sizes and levels of complexity. It offers options for the daily needs of the front desk, housekeeping, and food & beverage services. It allows communication between the various departments thus achieving the immediate delivery of services to customers. It provides a personalized dashboard with all the necessary information such as available rooms, occupied rooms, number of arrivals and departures for each day, number of cleaned and number of rooms in need of cleaning. Furthermore, it provides the creation and management of reservations and interaction with travel agents. This system's ability to keep track of visitors' profiles, which allows it to know their preferences and provide them with specialized services, is another advantageous aspect. Finally, it is significant to note that this system, in contrast to others, enables multiple property administration through a single application.

### 2.4.4 Preno Hotel Management System

Preno is a hotel management system that aims to contribute to the proper management of the hotel's daily activities. It is based on cloud-based technologies, it is quite easy to use and accessible from devices such as smartphones, laptops, tablets, desktops, etc. It covers a wide range of lodging options, including resorts, hotels, motels, lodges, and vacation rentals as well as resorts. Quick check-in/out, dashboards, deposit management, bank reconciliation, and customized reporting are some of its key features. It enables the creation of customer profiles by maintaining information such as room preferences and other services to provide personalized services with the help of the guest management module. Also, it provides speedy features like bill-to-room and group booking management options. In addition, it provides an invoicing system that contributes to financial transactions while supporting the integration of other accounting applications such as Xero and MYOB. It also integrates with other third-party online payment tools like Stripe, Wishbox, and Lightspeed POS. The front desk employees can create, edit, and transfer reservations just using drag and drop on its dashboard. It supports both individual and group reservations for a number of rooms. It helps the housekeeping staff to know at all times which rooms need cleaning and offers communication to travel agents such as Expedia, Booking.com, and Agoda. Finally, it enables hotel employees to sell services that will be paid for later and to communicate with customers directly via email.

# 3 RESERVE\_IT System Analysis and Design

The modeling and design of the system are required in advance of the development of the Property Management System (PMS), which is the goal of this master's thesis, in order to visualize its numerous features and the ways in which different users will interact with it. Therefore, a textual analysis of the system requirements for the complete system—which includes the front-end and back-end will be presented in this section, followed by requirement diagrams that correlate to the requirements. Then, the above procedure will then be carried out once more with textual analysis and requirement diagrams relating to the various roles that can be connected to the system. The system's component diagram will then be examined, followed by the presentation and analysis of the use case diagrams and sequence diagrams that are related to the system. Then, the EER diagram will be examined and at the end of the section, the technologies used to develop the application will be presented.

# 3.1 RESERVE\_IT Textual Analysis

The creation of this particular project was divided into the front-end, which is the visible component that the user sees and interacts with, and the back-end, which interacts with the database which maintains all the data required and is responsible for the correct operation of this web application. Both parts of the application are equally important for its proper functioning.

First of all, before the implementation of the Property Management System, its requirements had to be determined, which was accomplished through a review of modern PMS currently available on the market [37-40]. This was crucial for this project because it determined the different elements that a state-of-the-art Property Management System like this should provide. Following the definition of the system requirements, the design and different correlations of the database tables were completed. Of course, the database's design was completed following research into previous works that matched the same implementation topic and background [41]. This was crucial since defining the relationships between a database's tables required a thorough understanding of the functionalities that will be implemented.

The back-end implementation then began after the database architecture was complete. The database table representations were first built as entities - classes. The controllers were then developed, where the API endpoints that would be used were specified to enable communication between the front-end and back-end. Of course, before building the frontend, the endpoints had to be tested for the smooth functioning of the communication between the two components, so the Postman API Platform was used.

After all of the abovementioned tasks had been finished, the front-end implementation process started. To ensure consistency throughout the design process, some web and mobile prototypes were created with the assistance of FluidUI before the deployment of the various components that make up the user interface (UI) of the application.

It is also important to mention that during the implementation of the project, some changes had to be made which usually concerned the backend and the database tables after additional features were added. This was significantly assisted by the Hibernate Framework, which links relational database tables to the objects produced by the object-oriented Java programming language.

The source code for the master's thesis is open source, and anyone can find it on my GitHub <u>profile</u> for both the Back-end and the Front-end. Throughout the preparation of my master thesis, I had the support, resources, and facilities required to fulfill it. More specifically, two computers were used to write the code and by using GitHub to always have the most recent version of the code available, I managed to work from wherever I was to complete my master thesis. Initially, the project ran locally, and then it was deployed to an online web server in order to test the application's communication with travel agent applications.

#### 3.2 System Analysis

The goal of this study was to develop a Property Management System (PMS) to enable hotel staff in doing their everyday tasks as efficiently as possible. As a result, modern technologies were used to achieve this work instead of the paper-based strategies that were used in the past to manage processes in hotels. Also offered Web Service Support for the Property Management System's communication with Online Travel Agencies (OTAs) like Booking.com and Expedia.com for the online sale of rooms.

#### 3.2.1 System Requirement Analysis and System Requirement Diagram

An effective system presupposes that a series of requirements must be met in terms of its planning and implementation to achieve the desired result. For this reason, the list of main system specifications is listed below in Table 1. These specifications concern a general framework for meeting requirements.

# Requirement	Requirement Name	Requirement Description
Requirement 1	Back-end development	This system is responsible for managing and responding to requests
Requirement 2	Front-end development	submitted by the user The visual part that the user interacts with
Requirement 3	Database development	The repository that is responsible for storing web application data.
Requirement 4	Communication Endpoints (APIs)	Describes the HTTP requests that users make to interact with the Back-End.
Requirement 5	User Registration	The system allows user registration with a username and password.
Requirement 6	User Authentication	For granting access, the system has to make sure that credentials including username and password are accurate.
Requirement 7	Security	In addition to the simple check for user authentication, it is necessary to add an extra security layer such as JWT Authentication which certifies that only authorized users will have access to the corresponding content.
Requirement 8	User Roles	The following users are permitted access to the system: ADMIN HOUSEKEEPING STAFF BAR & RESTAURANT STAFF It should be noted that the structure is set up in such a way that changing, adding, and removing roles in the future is simple.
Requirement 9	Responsiveness	The application is fully responsive on all device screen sizes.

Requirement 10	Customized Web Service Support	A communication protocol is provided to communicate with channel managers and OTAs.
Requirement 11	Objected-oriented principles (OOP)	Implementation includes OOP concepts such as abstraction, encapsulation, polymorphism, and inheritance.
Requirement 12	Deployment	To access the web application from all types of devices, its deployment on a web server is essential.

Table 1 System Requirement List

The three requirements—Back-end development, front-end development, and database development—are the key components that contribute to the creation of this web application. Therefore, in Figure 3 presented below can be observed the system requirements diagram which was created with the help of Visual Paradigm and composes the functionality of the RESERVE\_IT web application.

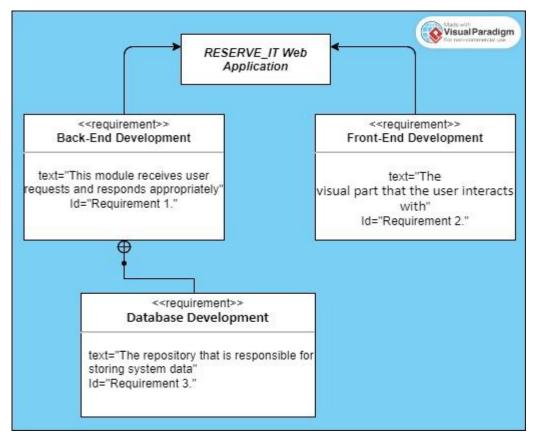


Figure 3 System Requirement Diagram

As can be seen in Figure 3, the application consists of the Front-End which is the visual part that the user will see, the database which is responsible for maintaining data and is in

exclusive and continuous communication with the Back-End which executes the requests it accepts from the user and responds appropriately to the Front-End.

### 3.2.2 Backend Requirement Diagram

As shown in Figure 4 below, the Back-End requires user registration to use the application, and then user authentication, which relies on the JSON Web Token (JWT) as a security layer that certifies by producing a digital signature that a user is authorized to use the application, and API endpoints that are constantly in contact with the database. This ensures that the Back-End can manage and respond to each user's requests at all times.

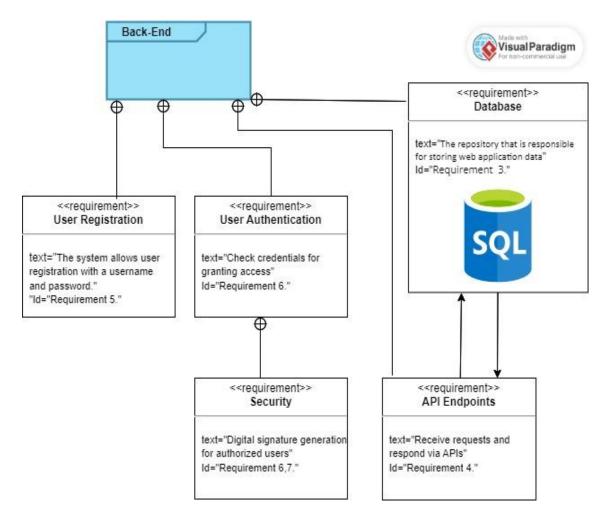


Figure 4 Backend Requirement Diagram

## 3.2.3 Frontend Requirement Diagram

Below in figure 5 can be seen the requirement diagram concerning the frontend part of the user interface. More precisely, styling using technologies such as CSS, Bootstrap, and Angular Material, responsiveness for accessing the application from devices with different screen sizes, as well as the configuration of content depending on the role of the connected user, are significant aspects of the front-end. The various visual components that compose the application and enable user interaction can also be observed.

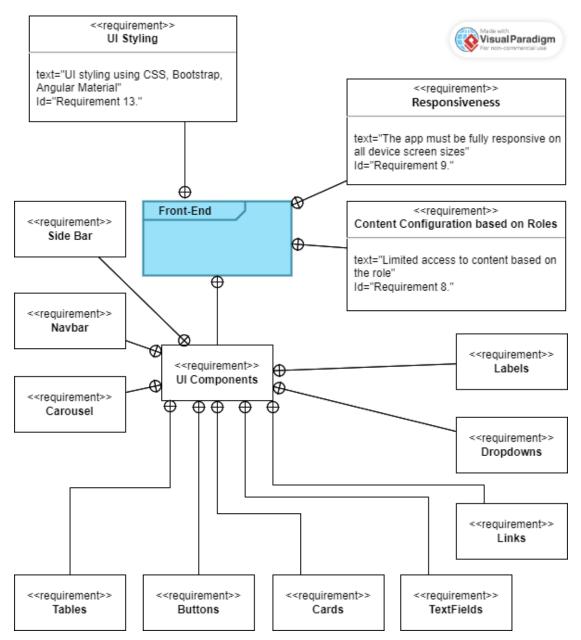


Figure 5 Frontend Requirement Diagram

## 3.2.4 Database Requirement Diagram

It's important to determine the requirements of the database, which is a crucial component of the system, in addition to those already mentioned above regarding the front-end and back-end components. As can be seen JPA (Java Persistence API) is used to create tables and configure relationships between them and Hibernate which is a JPA implementation to store Java objects in relational database tables.

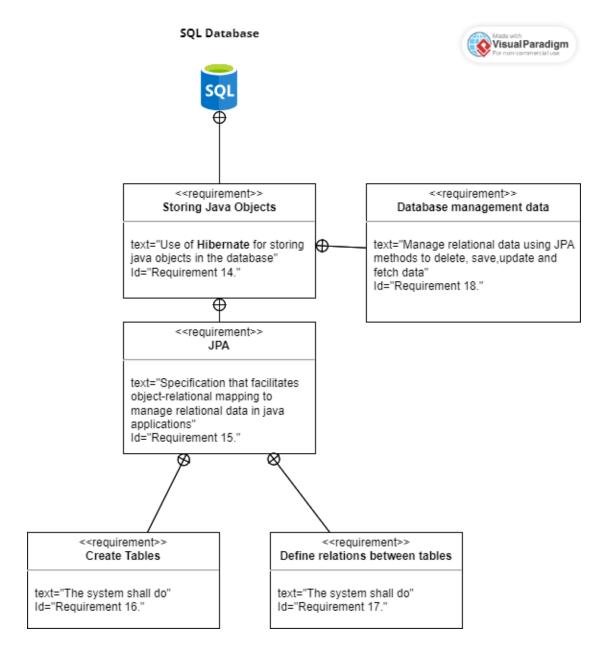


Figure 6 Database Requirement Diagram

## 3.2.5 Role Requirement Analysis and Requirement Diagrams

In order to create and implement an effective system that yields the desired goal, a number of conditions must be satisfied. More specifically, the system should provide specific features and capabilities to the different user roles that use it, customizing the content of the application appropriately for each one. Therefore, the requirements that the program must satisfy for each different user role are listed in Table 2 below. The application supports the connection of three distinct user roles, giving them different permissions. The following user roles are authorized by the application:

• Admin

- Housekeeping Staff
- Bar / Restaurant Staff

As can be seen, only the Admin role has access to all of the application's features and content, while the roles of Housekeeping Staff and Bar/Restaurant Staff only have access to a limited part of that content, which naturally relates to the specifications that were established during the system's design.

Role	Actions - Requirements
	<ul> <li>Hotel Specifics Module: Hotel</li> </ul>
	information management
	<ul> <li>Room Module: Room</li> </ul>
	administration
	<ul> <li>Room Type Module: Room type</li> </ul>
	administration
	<ul> <li>Availability Module</li> </ul>
Admin	<ul> <li>Availability By Room</li> </ul>
	Number: Dynamic
	availability table by room
	number with date
	adjustment
	$\circ$ Availability By Room Type:
	Dynamic availability table
	by room type with date
	adjustment
	<ul> <li>Reservation System Module:</li> </ul>
	Administration of individual and
	composite reservations
	<ul> <li>Check In / Check Out Module</li> </ul>
	• Check In Operations
	<ul> <li>Check Out Operations</li> </ul>
	Customer Module: Search
	customers by full name and
	management
	<ul> <li>Tour Operator Operations Module</li> </ul>

Management of tour operators.Check Out Tour Operators: Tour operators' payment system that also includes a credit subsystem.Tour Contracts: Administration of tour operator contractsHousekeeping Module: Room cleaning managementStatistics Module: View statistics such as reveniew and visitors using charts based on the selected month and yearHousekeeping StaffKoom Module: Privileges only to view & modify room status (Cleaned, Dirty, Needs Inspection).		• Tour Operators:
<ul> <li>Check Out Tour Operators: Tour operators' payment system that also includes a credit subsystem.</li> <li>Tour Contracts: Administration of tour operator contracts</li> <li>Housekeeping Module: Room cleaning management</li> <li>Statistics Module: View statistics such as reveniew and visitors using charts based on the selected month and year</li> <li>Housekeeping Module: Room cleaning management</li> <li>Room Module: Privileges only to view &amp; modify room status</li> </ul>		
Tour operators' payment system that also includes a credit subsystem.• Tour Contracts: Administration of tour operator contracts• Housekeeping Module: Room cleaning management• Statistics Module: View statistics such as reveniew and visitors using charts based on the selected month and yearHousekeeping Module: Room cleaning management• Statistics Module: New statistics such as reveniew and visitors using charts based on the selected month and yearHousekeeping Module: Room cleaning management• Housekeeping Module: Room cleaning management• Room Module: Privileges only to view & modify room status		operators.
system that also includes a credit subsystem.Tour Contracts: Administration of tour operator contractsHousekeeping Module: Room cleaning managementStatistics Module: View statistics such as reveniew and visitors using charts based on the selected month and yearHousekeeping StaffRoom Module: Privileges only to view & modify room status		• Check Out Tour Operators:
Credit subsystem.• Tour Contracts:Administration of touroperator contracts• Housekeeping Module: Roomcleaning management• Statistics Module: View statisticssuch as reveniew and visitors usingcharts based on the selected monthand year• Housekeeping Module: Roomcleaning management• Housekeeping Module: Roomcleaning management• Room Module: Privileges only toview & modify room status		Tour operators' payment
OTour Contracts:Administration of tour operator contractsOHousekeeping Module: Room cleaning managementStatistics Module: View statistics such as reveniew and visitors using charts based on the selected month and yearHousekeeping Module: Room cleaning managementHousekeeping Module: Room cleaning managementHousekeeping StaffRoom Module: Privileges only to view & modify room status		system that also includes a
Administration of tour operator contractsHousekeeping Module: Room cleaning managementStatistics Module: View statistics such as reveniew and visitors using charts based on the selected month and yearHousekeeping Module: Room cleaning managementHousekeeping Module: Room cleaning managementHousekeeping StaffRoom Module: Privileges only to view & modify room status		credit subsystem.
operator contractsHousekeeping Module: Room cleaning managementStatistics Module: View statistics such as reveniew and visitors using charts based on the selected month and yearHousekeeping Module: Room cleaning managementHousekeeping StaffRoom Module: Privileges only to view & modify room status		• Tour Contracts:
<ul> <li>Housekeeping Module: Room         <ul> <li>cleaning management</li> <li>Statistics Module: View statistics                 such as reveniew and visitors using                 charts based on the selected month                 and year</li> </ul> </li> <li>Housekeeping Module: Room         <ul> <li>cleaning management</li> <li>Room Module: Room                 cleaning management</li> <li>Room Module: Room                 cleaning management</li> </ul> </li> </ul>		Administration of tour
<ul> <li>cleaning management</li> <li>Statistics Module: View statistics such as reveniew and visitors using charts based on the selected month and year</li> <li>Housekeeping Module: Room cleaning management</li> <li>Room Module: Privileges only to view &amp; modify room status</li> </ul>		operator contracts
<ul> <li>Statistics Module: View statistics such as reveniew and visitors using charts based on the selected month and year</li> <li>Housekeeping Module: Room cleaning management</li> <li>Room Module: Privileges only to view &amp; modify room status</li> </ul>		<ul> <li>Housekeeping Module: Room</li> </ul>
such as reveniew and visitors using charts based on the selected month and year         Housekeeping Module: Room cleaning management         Housekeeping Staff         Room Module: Privileges only to view & modify room status		cleaning management
charts based on the selected month and year         Housekeeping Module: Room cleaning management         Housekeeping Staff         Room Module: Privileges only to view & modify room status		Statistics Module: View statistics
and year <ul> <li>Housekeeping Module: Room</li> <li>cleaning management</li> <li>Room Module: Privileges only to</li> <li>view &amp; modify room status</li> </ul>		such as reveniew and visitors using
<ul> <li>Housekeeping Module: Room cleaning management</li> <li>Housekeeping Staff</li> <li>Room Module: Privileges only to view &amp; modify room status</li> </ul>		charts based on the selected month
Housekeeping StaffRoom Module: Privileges only to view & modify room status		and year
Housekeeping Staff  • Room Module: Privileges only to view & modify room status		<ul> <li>Housekeeping Module: Room</li> </ul>
view & modify room status		cleaning management
	Housekeeping Staff	Room Module: Privileges only to
(Cleaned, Dirty, Needs Inspection).		view & modify room status
		(Cleaned, Dirty, Needs Inspection).
<ul> <li>Room Module: Access only to extra</li> </ul>		Room Module: Access only to extra
charge hotel services based on		charge hotel services based on
Bar / Restaurant Staff room number and current	Bar / Restaurant Staff	room number and current
customer.		customer.

Table 2 System Requirement List Based On Different System Roles

## 3.2.6 Admin Requirement Diagram

The logged-in user with Admin rights, as seen in Figure 7, has access to system features like room management, reservations, availability by room number or type, check-in/out, invoicing, contract creation, tour operator management, hotel customer management, housekeeping, hotel information management, and view statistics using charts. It is important to note that all CRUD functions, including creation, reading, deletion, and updating, have been implemented for all the necessary modules.

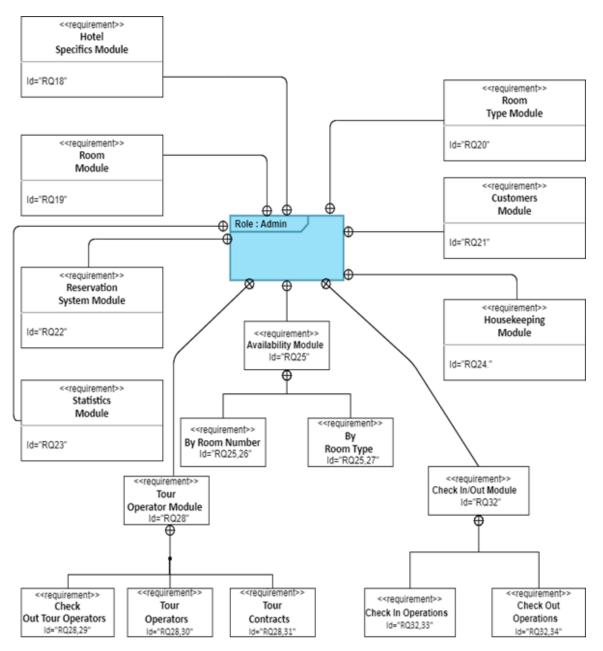


Figure 7 Admin Requirement Diagram

## 3.2.7 Housekeeping Staff Requirement Diagram

The requirements for authorized users with Housekeeping Staff privileges are shown in Figure 8 below. More specifically, access to 2 application modules is permitted for these connected users. The first is the Room Module, where the user can update the status of the room. The second is the Housekeeping Module, which provides a list of the rooms that need cleaning or inspection and the option to change the status of the room to "cleaned" after cleaning or inspection.

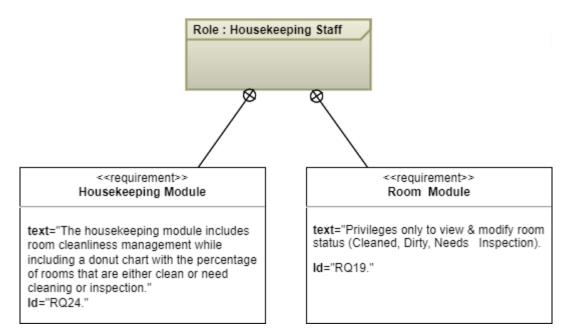


Figure 8 Housekeeping Staff Requirement Diagram

## 3.2.8 Bar / Restaurant Staff Requirement Diagram

As seen in Figure 9 below, users with bar/restaurant staff permissions have access to the room module, from which they can bill additional services for individual rooms and customers.

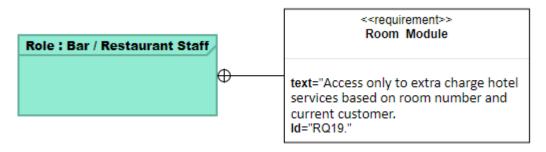


Figure 9 Bar / Restaurant Staff Requirement Diagram

### 3.3 RESERVE\_IT System Design

Software engineering uses the Unified Modeling Language (UML) as a standard to represent design models. UML diagrams assist in defining system requirements, representing them through the use of visual models, and determining their scope [42]. A system's functions can be better understood by representing various user scenarios using UML as a visual language. UML is divided into two categories: 1) Structural Diagrams, which include class, object, and component diagrams, etc., and 2) Behavior Diagrams, which include use case diagrams and sequence diagrams, etc. [43]. Although there are many

different diagrams, the ones to choose depend on how the system will be represented and modeled. The UML diagrams that will be examined in this section are the following:

- Component Diagram
- Use Case Diagram
- Sequence Diagram

## 3.3.1 System Component Diagram

System modeling using component diagrams depicts how multiple software components are connected to develop enhanced software systems [42][43]. Component diagrams give software engineers a clearer idea of how the various system components work together to build an integrated system.

Therefore, Figure 10 depicts the connection of the different parts of the application which are the Back-End, the Front-End, and the Database.

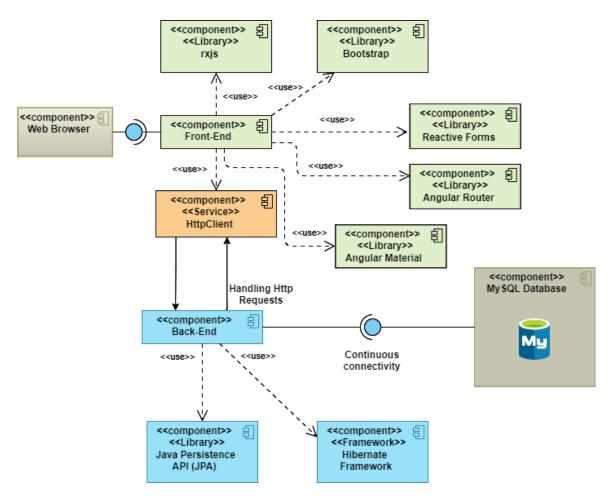


Figure 10 System Component Diagram

More specifically, the Back-End communicates with the database and uses Hibernate to connect Java objects to its tables and JPA to create relationships between tables. The Front-End uses a variety of libraries for visual representation and communicates with the Back-End using the HttpClient service offered by Angular's HTTP API while the web application can be accessed through a Web Browser.

### 3.3.2 Use Case Diagram

Use Case Diagrams are used to show various scenarios of interactions between different users and system functionalities [42][43].

As shown in Figure 11 below, all users must successfully register and authenticate to the system before using the application. The logged-in users with Admin privileges have access to all system features like room management, reservations, availability by room number or type, check-in/out, invoicing, contract creation, tour operator management, hotel customer management, housekeeping, hotel information management, and view statistics such as revenue and visitors per month and year using bar charts. All required CRUD operations are carried out as part of the features mentioned above. The logged-in users with Housekeeping Staff privileges have access to housekeeping administration and finally, logged-in users with Bar / Restaurant privileges have access to charging additional services within the hotel.

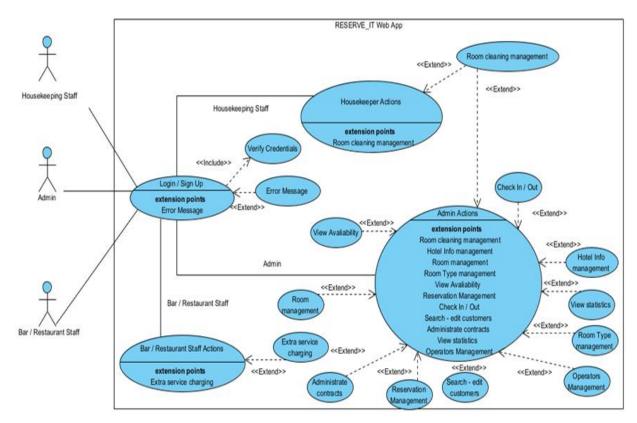


Figure 11 System Use Case Diagram

### 3.3.3 Sequence Diagrams

Sequence diagrams are frequently used by software developers to visualize the interactions between processes that are run in a system in a particular order. These diagrams conceal the messages exchanged between the processes that are required for a use case scenario's proper execution and highlight the events produced by the system's external factors (users) [42][43].

Two sequence diagrams have been made for users with administrator privileges to simplify the scenarios, which are shown below. As shown in Figure 12, the Admin logs in to the application and chooses to access the Hotel Management Module, where he creates or modifies the hotel's basic information. After that, he selects the Room Type Module, where he manages room types, and finally the Room Module, where he creates rooms and maps them to room types.

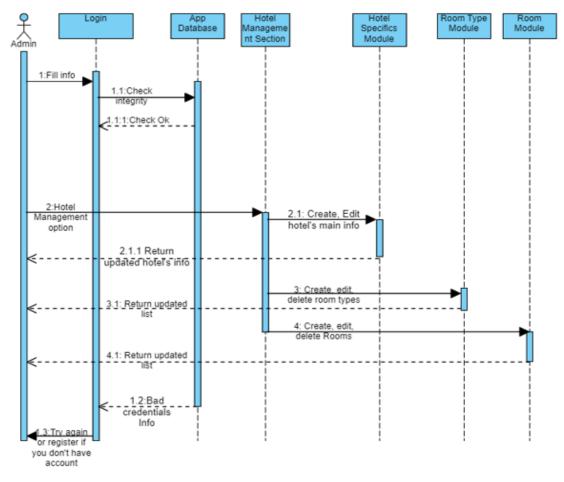


Figure 12 Admin Sequence Diagram (a)

The scenario that covers the remaining PMS features is shown in Figure 13 below. To make the structure simpler, we'll assume that the user has already logged into the system. After choosing the Tour Operators Section, the user can either access the Tour Operators

Module, which allows him to manage Tour Operators, or the Tour Contracts Module, where he can create and manage tour contracts. Then, by accessing the Reservation Module, he makes reservations for both direct hotel guests and those booked through a tour operator. Afterward, when guests arrive at the hotel, they need to be checked in and assigned rooms. The administrator performs this task through the Check In / Out Module, where he can also check out on the day of departure and provide each guest with the necessary receipts. After that, the admin selects the Check Out Operators Module, which also contains a credit system, in order to handle tour operators' check-out. In addition, the admin selects the Availability Module to check availability by room type or number. Afterward, he is checking some statistics like revenue and visitation by month and year in Statistics Module, and finally, he monitors housekeeping from Housekeeping Module.

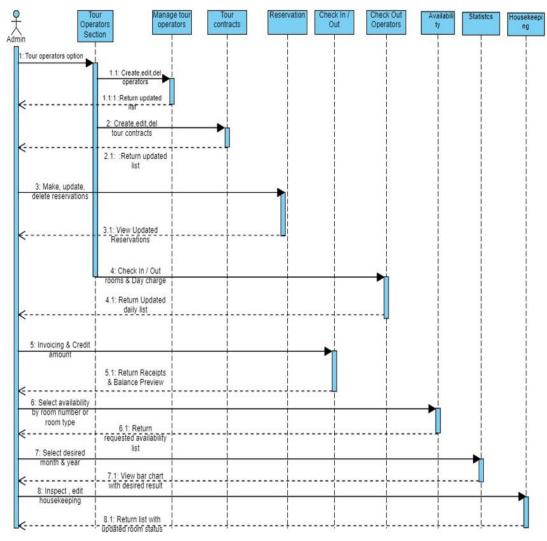


Figure 13 Admin Sequence Diagram (b)

The following Figure 14 depicts a Housekeeping Staff user logging into the system. By choosing the Housekeeping Module, he manages the hotel's housekeeping by viewing the

rooms that need to be cleaned or checked and finally the user selects the rooms that have been cleaned or inspected.

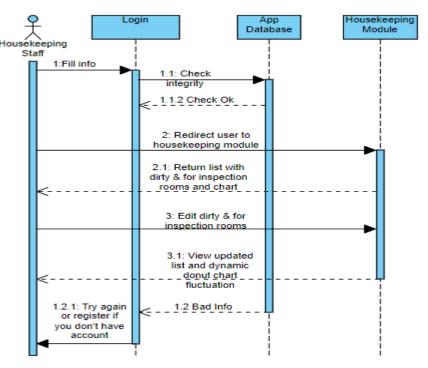


Figure 14 Housekeeping Staff Sequence Diagram

In the following Figure 15, a user with Bar / Restaurant Staff privileges can be seen logging in to the system. Next, after choosing the Room Module, he charges extra hotel services based on the room number and the client's name.

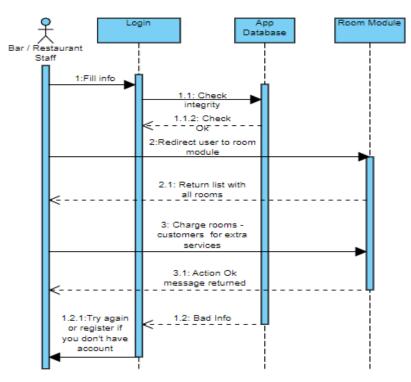
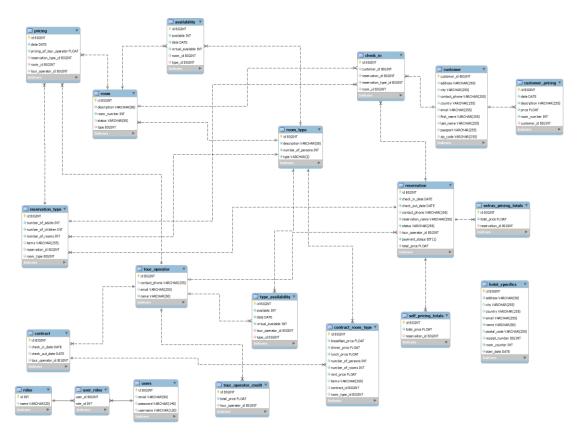


Figure 15 Bar / Restaurant Staff Sequence Diagram

## 3.4 Extended Entity Relationship Diagram (EER)

The Extended Entity Relationship Diagram, or EER Diagram, provides ER's features but in greater detail. Describes relationships between entities and is used as a representation of the database before its creation [44].

Figure 16 below represents the relationships between the entities of the relational database of this work. As can be observed, entities that are most correlated with others are reservation, reservation type, room, room type, and tour operator.





## 3.5 Technologies used to develop RESERVE\_IT

This master's thesis was a motivation for me since I had to deal with full-stack development. Tying together the technologies used in both the Back-end and Front-end was a challenge. It is important to mention here that the selection of state-of-the-art technologies used for the implementation of this work resulted after research was conducted. More specifically, the technologies used are:

- AngularJs for the Front-End development of the application
- Spring boot for the Back-End development of the application and database connection

MySQL was used in this work for storing, maintaining, and accessing data

## 3.5.1 AngularJS

AngularJS is an open-source web application framework based on JavaScript and is offered to the public by Google [45]. It is one of the most well-known frameworks and aims to develop web apps. It offers a stable code structure to the developer, a strong community, and generally an API with which anyone can easily develop an application. It uses TypeScript as a programming language and its architecture is based on the Model-view-controller software pattern (MVC). Angular uses the npm tool provided by Node.js to download libraries and packages. Below are the main libraries and services used for this work:

- **RxJs:** using observables makes it simpler to build asynchronous code for reactive programming apps.
- Ng-bootstrap & Angular Material UI: They are provided by Angular, are open source, and provide modern UI components and classes for building a beautiful application.
- Angular Router: By interpreting the URLs that have been set as a view change, it is utilized to navigate the user through the application.
- HttpClient Service: It achieves the communication between the Front-End and the Back-End.

### 3.5.2 Spring Boot

Spring boot is an enhanced extension of the Spring framework and is used to build standalone and production-ready spring applications with the Java programming language. The most significant development is auto-configuration, which has significantly decreased the number of parameters that previously needed to be defined using XML or Java [46]. The following dependencies were required in order to build the application's Back-End:

- spring-boot-starter-data-jpa
- spring-boot-starter-web
- spring-boot-starter-data-rest
- mysql-connector-java
- lombok
- spring-boot-starter-security
- jjwt

## 3.5.3 MySQL Database

MySQL is a relational database management system created and provided to the general public by Oracle Corporation. Although there are many database management systems, MySQL is the most popular. In more detail, MySQL enables the creation of tables, the definition of relationships between them, and the storage, retrieval, modification, and deletion of data [47]. Figure 17 shows how the Backend is connected to MySQL and how the Hibernate Framework is used to automatically update the Java-created tables in the database.

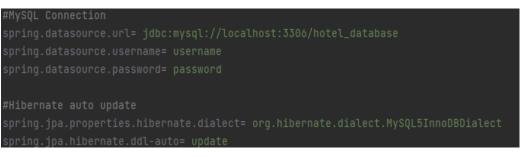


Figure 17 Database Connection & Hibernate

# 4 Pilot Implementation

After the completion of the previous unit where the system was designed and analyzed, we will examine and analyze the features and functionalities of the application. More specifically, the corresponding pilot implementation for each use case scenario will be examined. Below, the following use case scenarios will be examined:

- Admin use case scenario
- Housekeeping Staff use case scenario
- Bar / Restaurant Staff use case scenario

## 4.1 RESERVE\_IT Home Page

Everyone who accesses the application will first see its home page, which has a navigation bar from which anyone can sign up or log in. A carousel of images can also be seen on the application's home page, and a footer with various details can be found at the bottom of the page. Figure 18 below represents the home page of the RESERVE\_IT web application.

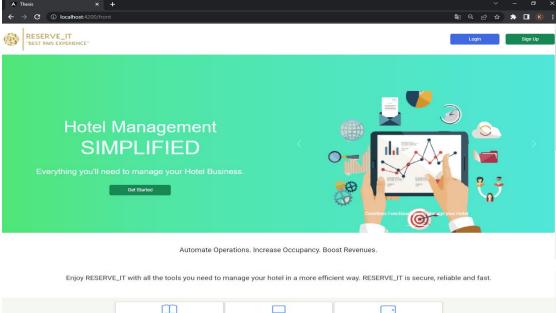




Figure 18 Home Page

## 4.2 Sign Up – Login Forms

Everyone who wants to use the app must first register, as indicated in Figure 19. The required information is the role, username, and password. It should be mentioned here that all the fields of all the forms of the application contain validation. The application redirects the user to the login form after the connection is made successfully which is shown in Figure 20 and requires a username and password to provide authorization.

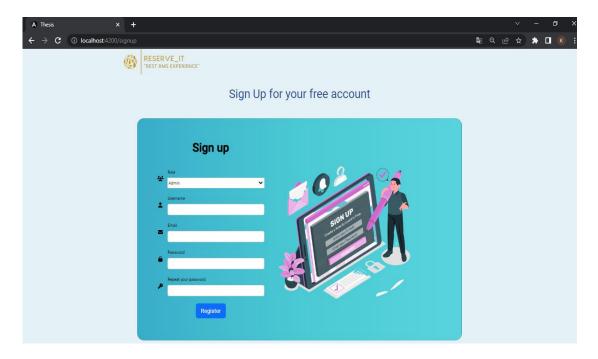


Figure 19 Sign-Up Form

A Thesis	×	+						Y	-	٥		×
$\leftrightarrow \  \   \rightarrow \  \   G$	localhost:4200/lo	jin	6	07	<b>2</b> 2	Q	Ċ	\$	*		•	:
	٢	RESERVE_IT "BEST RMS EXPERIENCE" Log in to your account										
		Desce login to your account     Username     Ponor number or email address   Password   Dog in   Desce assessorie?   Dom these an account?   Create new:										

Figure 20 Log-In Form

## 4.3 Admin Use Case Scenario

## 4.3.1 Hotel Specifics Module

When a user with admin privileges first logs in, he is redirected to the Hotel Specifics Module to enter the application's fundamental fields, including the hotel's name, full address (country, city, address, and postal code), email, and start season date shown in Figure 21. After the admin fills out the form and clicks the Add button, the data is saved, and he may later edit it if needed as can be seen in Figure 22.

A Thesis	× +					~	-	٥	×
$\leftrightarrow$ $\rightarrow$ C $\odot$ localho	ost:4200/userDashboard/hotelSpecifics			S.		\$	* 1		:
Menu	Hotel Specifics CRUD Functions					+ A		el Specifi	cs ^
💏 Home		Hotel Name			_				
🖾 Hotel Management		Sparta Hotel							
Hotel Specifics		Country							
Room Type Operations		Greece							
Room Operations		City							
H Availability		Sparta							
📻 Reservation System		Address							
Check In / Check Out		Menelaoy 300							
Customer Operations		Postal Code							
+ Tour Operator Operations		23100							
🖌 Housekeeping		Email							
Statistics		testspartahoteltest@gmail.com							
		Number of Rooms (This field is refreshed automatically)							
		Number of Rooms							
		Start Season Date							
		20/03/2023							
		× Close + Add							
🏺 admin1 🝷									

Figure 21 Hotel Specifics Module (Add Hotel Specifics)

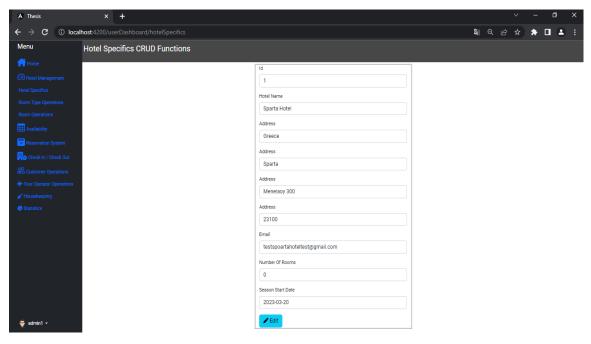


Figure 22 Edit Hotel Specifics

If the user wants to make the changes to the database permanent, he updates his data and presses the Update button as shown in Figure 23.

A Thesis	× +							
$\leftrightarrow$ $\rightarrow$ C (i) locally	ost:4200/userDashboard/hotelSpecifics			ଦ୍ଧୁ ପ୍	\$	*	•	
Menu	Hotel Specifics CRUD Functions	Hotel Specifics Details	×					<b>-</b>
		Hotel Specifics Details Hotel Name Sparta Hotel Country Greece City Sparta Address Menelacy 300 Postal Code 23100 Email testspoartahoteltest@gmail.com						
🐳 admin1 •		Number of Rooms (This field is refreshed automatically) 0 Start Season Date 20/03/2023 Close Plyndat						

Figure 23 Update Hotel Specifics

## 4.3.2 Room Type Module

By selecting Room Type Operations from the sidebar and then clicking the Add Room Type button, the user can then add new room types filling in the room type, number of persons, and description as shown in Figure 24. After the user has successfully created a room type, he receives a message that the room type has been saved successfully, as shown in Figure 25.

A Thesis	× +								~	-	٥	×
$\leftrightarrow$ $\rightarrow$ C (i) locally	ost:4200/userDashboard/room1					ē,		<b>9</b> б	• ☆	*	С	
Menu	Room Type CRUD Fur		·									
ome 🕂 Home			Type Details	×		_	_	_	_			
🕮 Hotel Management	Type Id	Туре			Number Of Persons					Ac	tion	
Hotel Specifics			Туре									
Room Type Operations			Туре									
Room Operations			Number Of Persons									
Availability			Number Of Persons									
📈 Tour Contracts			Description									
📻 Reservation System												
Reg Check In / Check Out				le								
Customer Operations												
Hour Operator Operations				× Close + Add								
🖌 Housekeeping												
Statistics												
🟺 admin1 🝷												

Figure 24 Create Room Types

A Thesis	× +							~	=	٥	J	×
$\leftrightarrow$ $\rightarrow$ C (i) localho	ost:4200/userDashboard/roomTypeC	Operation	Ο ιστότοπος localhost4200 λέει		Q <sub>E</sub>	Q	۰	₫ \$	*			:
Menu	Room Type CRUD Function		Type Added Successfully									
# Home			ОК		_	-	_	_	_		-	
(2) Hotel Management	Type Id	Type		Number Of Persons					,	ction		
Hotel Specifics			Туре									
Room Type Operations			si									
Room Operationa			Number Of Persons									
Aviilability			1									
Tour Conniscus			Description									
Reservation System			1 person room type									
Ro Creek III / Creek Out												
22 Customer Operations												
H- Tour Operator Operations			× Close + Add									
# Housekeeping												
C Statistics												
🏺 admin1 -												

Figure 25 Room Type Added Successfully

The admin can then review the list of room types he has created and edit or even delete any that they no longer need as shown in Figure 26. In this example, 3 room types were created: si, db, and tr. Moreover, there is pagination with five entries per page to organize the content.

A Thesis	× +				∨ – Ō X
$\leftrightarrow$ $\rightarrow$ <b>C</b> (i) localhost:4	1200/userDashboard/	roomTypeOperatic	ins		¤ < & ☆ ⊅ ■ ≗ :
Menu	Room Type C	CRUD Function	ons		+ Add Type
Home					
	Type Id	Туре	Description	Number Of Persons	Action
	1	si	1 person room type	1	<b>Edit</b> Delete
	2	db	2 person room type	2	🖍 Edit 🛅 Delete
	3	tr	3 person room type	3	🖊 Edit 🛅 Delete
Reservation System     Reservation System     Oreck In / Check Out     Customer Operations     Tour Operator Operations     / Housekeeping     Statistics			εε ε <mark>1</mark> »	38	
🏺 admin1 🔸					

Figure 26 Room Types List

## 4.3.3 Room Module

By selecting the Room Operations option from the sidebar, the user is redirected to the Room Module where he can add rooms and assign them to the room types he has created. First, the admin must press the Add Room button in the top right corner and provide the required data, including the room's number, type, description, and status (cleaned, dirty, needs inspection) as shown in Figure 27, and then click the Add button to the bottom of the form. After the admin has successfully created a room, he receives a corresponding message as shown in Figure 28.

x 🛊 🖬 🛎 E
Action

Figure 27 Create Rooms From

A Thesis	× +	Room Added Successfully		v	- 0 ×
$\leftarrow$ $\rightarrow$ C (i) localhost4		Noon Added Saccessiany		\$ @ @ #	* 🖬 🛎 🗄
Menu	Rooms CRUD Functions		ОК		
Home		Type Details	×		
 Motel Management	Room Id			Room Type	Action
Hotel Specifics		Room Number			
Room Type Operations		10			
Room Operations		Туре			
Availability		si 🗸			
📻 Reservation System		Description			
Reck In / Check Out		Back View			
2 Customer Operations			h		
Tour Operator Operations		Status			
🖌 Housekeeping		Needs inspection			
🕀 Statistics					
			× Close + Add		
🏺 admin1 +					

Figure 28 Room Form Completion

In this example, 6 rooms were created in total, 2 for each type of room we created earlier as seen in Figure 29. As can be seen from the room list, the user can view the rooms, edit them, create new ones, delete them, and finally add extra service charges to the customers which we will examine later after the rooms are checked in first. Furthermore, there is pagination with five entries per page for better organization of the content and we notice that the last room created has been moved to page 2.

A Thesis	× +						- ć	) ×
$\leftrightarrow$ $\rightarrow$ <b>C</b> (i) local	lhost:4200/userDashboard,	/roomOperations				\$ Q છે ☆	* 🗆	<b>a</b> :
Menu	Rooms CRU	D Functions					+ A	dd Roon
ome Home								
	Room Id	Description	Room Number	Room Type	Action			
	3	Back View	10	si	🖍 Edit 🖬 Add Pricin	🖬 Delete		
	4	Back View	20	si	🖍 Edit 🔚 Add Pricin	🗊 Delete		
	5	Front View	120	db	🖍 Edit 🖬 Add Pricin	🗊 Delete		
Feservation System	•	Front View	140	db	🖍 Edit 📧 Add Pricin	Delete		
	7	Back View	220	tr	Fedit 🖬 Add Pricin	🗊 Delete		
	ons		~~ ~ <b>~</b>	2 » »»				
🏺 admin1 +								



## 4.3.4 Tour Operators Module

The admin must choose the tour operators section from the sidebar in order to create tour operators. He can next choose the Add Tour Operator button (in the upper right corner) and enter the required data in the form as shown in Figure 30: name, phone number, and email. After adding the tour operator by clicking the Add button at the bottom of the form, the user will get the corresponding message.

A Thesis	× +	Tour Operator Created Successfully!				× -	٥	×
$\leftarrow$ $\rightarrow$ C (i) localhost	4200/userDashboard/tourOperators		ОК		ାର ଜ	* *	•	
Menu	Tour Operator Functions							
<b>Home</b>		Tour Operator Details	×					
🕰 Hotel Management	#Tour Operator Id			Email		Act	on	
Hotel Specifics	1	Tour Operator Name		lenidastours@gmail.com		<b>/</b> E	dit	
Room Type Operations		Leonidas Tours						
Room Operations		Contact Phone						
H Availability		691111111						
Reservation System		Email						
Roger Check In / Check Out		leonidastours@gmail.com						
Customer Operations								
+ Tour Operator Operations			× Close + Add					
🖌 Housekeeping								
C Statistics								
🏺 admin1 👻								
22 Customer Operations → Toux Operator Operations ✓ Housekeeping Statistics		ieonidastours@gmail.com	X Close + Add					

Figure 30 Tour Operator Creation

The admin can then edit and add tour operators from the list as shown below in Figure 31.

A Thesis	× +				~ - Ø X
$\leftarrow$ $\rightarrow$ C (i) localhost4	200/userDashboard/tourOperators				8 🖈 🕈 🖬 😩 🗄
Menu	Tour Operator Functions				+ Add Tour Operator
Home					
	#Tour Operator Id	Name	Contact Phone	Email	Action
	1	SELF	1234567890	self@mail.com	🖍 Edit
	2	Leonidas Tours	691111111	leonidastours@gmail.com	🖍 Edit
팭 Check In / Check Out					
🏺 admin1 -					

Figure 31 Tour Operator List

As shown below in Figure 32, if the admin tries to update or create a new tour operator with the same name, he gets an error message.

A Thesis	× +			∨ - @ ×
$\leftrightarrow$ $\rightarrow$ C (i) localhost:4	200/userDashboard/tourOperators		Q Q	e 🖈 🛊 🗖 😩 E
Menu	Tour Operator Functions	Ο ιστότοπος localhost:4200 λέει		+ Add Tour Operator
ome Home		Tour Operator with Name SELF Already Exists		
🖾 Hotel Management	#Tour Operator Id	ОК	Email	Action
Hotel Specifics	1		self@mail.com	🖍 Edit
Room Type Operations	2	SELF	leonidastours@gmail.com	Fedit
Room Operations		Contact Phone	eonidastours@gmail.com	Edit
Availability		691111111		
📻 Reservation System		Email		
Reg Check In / Check Out		leonidastours@gmail.com		
Customer Operations				
Tour Operator Operations		× Close 🖌 Update		
🖋 Housekeeping				
🕀 Statistics				
🟺 admin1 +				

Figure 32 Error Creating Tour Operator

### 4.3.5 Tour Contracts Module

## Use for Tour Operators

The admin can choose the tour contracts section from the sidebar in order to create tour contracts. He can then choose the Add Contract button (in the upper right corner) and enter the required data in the form as shown in Figure 33 which are the tour operator name, arrival, and departure date. After adding the contract by clicking the Add button at the bottom of the form, the admin will get the corresponding message.

_							-	
A Thesis	× +	Contract Added Successfully						
$\leftarrow \rightarrow \mathbf{C}$ (i) localhost:4	200/userDashboard/createContract		ок	<b>a</b> ₂ ∈	X 🖻	\$ * C	1 4	
Menu	Tour Contracts CRUD Fund	tions				+ Ad	ld Cont	
Home		Contract Details	×					
🕰 Hotel Management	Contract Serial Number			Room Type Contract Functions			Action	
		Tour Operator						
Availability		Leonidas Tours						
Reservation System		From						
Check In / Check Out		20/03/2023						
Customer Operations		То						
+ Tour Operator Operations		24/03/2023						
Tour Contracts								
Tour Operators			× Close + Add					
Check Out Tour Operators								
🖋 Housekeeping								
😍 Statistics								
🟺 admin1 +								

Figure 33 Tour Contract Creation

The admin can then edit, add, or remove contracts from the list as shown below in Figure 34. Also, we see that the table now has the Add Contract Type and View Contract Types functionalities which are represented, respectively, in Figures 35 and 36.

A Thesis	× +								~	-	٥	×
$\leftrightarrow$ $\rightarrow$ C (i) localhost	4200/userDashboard/createCor					<b>S</b> ∑	Q	•	₫ ✿	*		
Menu	Tour Contracts CRI	JD Functions									Add Co	ntract
ome Home												
🖄 Hotel Management	Contract Serial Number	Tour Operator	From	То	Room Type Contract Functions					Action	ı	
Hotel Specifics	2	Leonidas Tours	2023-03-17	2023-03-19	+ Add Contract Type	pes			🎤 Edit		Delete	
Room Type Operations						_						-
Room Operations			««	« <b>1</b> » »»								
Availability												
🔁 Reservation System												
👯 Check In / Check Out												
Customer Operations												
Tour Operator Operations												
🖌 Housekeeping												
😪 Statistics												
🏺 admin1 👻												

Figure 34 Tour Contracts List

### Add Contract Types

The Add Contract Type option in the contracts table is shown in Figure 35. In order to add contract types to a contract, the admin must fill out the form with the relevant details, including the type of room, the number of rooms, the number of people, the terms (Halfboard, Fullboard, Breakfast, No Meals), the rent amount, and the related food price (food charge fields change dynamically depending on the selected package). Three contract

types were created in this example, with two rooms of each type (si, db, and tr) and breakfast.

A Thesis	× +		Ο ιστότοπος localhost:4200 λέει								
$\leftrightarrow$ $\rightarrow$ C (i) localhost:4			Room Type Contract Saved Successfully!			0		☆	*		
Menu	Tour Contracts CR	JD Functi	ons	OK					+ 4	dd Cor	
Home			ontract Room Type Details	<							nuor
🕰 Hotel Management	Contract Serial Number	Tour Op		Con	ntract Functions				Action		
Hotel Specifics	2	Leonida	oom Type		View Contract Types		1	Edit	<b>T</b>	Delete	
Room Type Operations			tr				-				
Room Operations		N	umber Of Rooms								
Availability			2								
Reservation System		N	umber Of Persons								
Check In / Check Out			3								
		T	erms Breakfast								
Customer Operations											
Four Operator Operations		F	ent Price								
Statistics											
Contraction of the second seco		B	reakfast Price5								
			5								
			× Close + Add								
🏺 admin1 👻											

Figure 35 Add Contract Types to A Contract

## View Contract Types

As depicted in Figure 34, the admin must click the View Contract Types option to view the types added to each contract. From there, the admin can change or remove the contract types from the list by selecting the appropriate button as shown in Figure 36.

A Thesis	×	+										×	-	٥	×
$\leftrightarrow$ $\rightarrow$ C $\odot$ local	lhost:4200/userl	Dashboan	d/createContract					<b>S</b> e	Q	0	Ŀ	☆	*		
Menu	Tour	Contra	octs CRUD Functi	ons											
ome Home	Contract	Room	n Type CRUD Fun	ctions											
🕮 Hotel Management													Action		
Hotel Specifics		Id	Number Of Rooms	Terms	Room Type	Price	Action					Edit	Î	Delete	
Room Type Operations		1	2	Breakfast	si	50	🖊 Edit 🛅 Delete								
Room Operations		2	2	Breakfast	db	70	✓ Edit  Delete								
Reservation System		3	2	Breakfast	tr	100	<b>Edit</b> Delete								
Ro Check In / Check Ou															
Customer Operations	;														
+ Tour Operator Operatio	ons														
🖋 Housekeeping															
Catalistics															
🏺 admin1 👻														_	

Figure 36 Contract Room Type CRUD Functions

### Use for Self Hotel

In contrast to tour operators, who have agreements for a certain number of rooms, hotels use the contracts section to declare room rates for periods. In Figure 37 below, a Self-hotel contract is created and in Figure 38, forms are created where the price of the rooms is declared according to the period. The rest of the functions remain the same as described above in the "use for tour operators " section.

A Thesis	× +		Contract Added Successfully					V		-	۵	×
$\leftrightarrow$ $\rightarrow$ C (i) localhost4				ОК		<u>e</u> z	Q	e t		* C	1 4	) :
Menu	Tour Contracts CRL	JD Func	- tions									ntract
			Contract Details	×		_	_					
	Contract Serial Number	Tour Op			Contract Functions				Ac	tion		
	1	Leonida	Tour Operator					✓ E	dit	tin D	elete	
			SELF					_				
			20/03/2023									
			То									
			03/04/2023									
				U								
			×Close	+ Add								
🖤 admin1 -												

Figure 37 Self Hotel Add New Contract

A Thesis	× +		Room Type Contract Saved Successfully!						Y	-	٥	×
$\leftrightarrow$ $\rightarrow$ C (i) localhost:4		tract	ок	1		9	Q	Ŀ	☆	*	•	3 8
Menu	Tour Contracts CRL	JD Fung										
ome Home			Contract Room Type Details	×				_				
🕰 Hotel Management	Contract Serial Number	Tour Op		-	Contract Functions					Action		
Hotel Specifics	1	Leonida	Room Type		View Contract Types				Edit	Ō	Delete	
Room Type Operations			si									
Room Operations	3	SE	Number Of Rooms		View Contract Types				Edit		Delete	
Availability			Enter Number Of Rooms	1								
📻 Reservation System			Number Of Persons	h								
Ro Check In / Check Out				-								
Customer Operations			Terms No Meals	h								
Tour Operator Operations			Rent Price (€)									
🖌 Housekeeping			50	וו								
🕀 Statistics												
			× Close + Add									
🏺 admin1 -												

Figure 38 Self Contract Add Room Type

### Update Contract

The admin has the option, if necessary, to change the contract's date range before checkin, as seen below in Figure 39. As a result, the availability is transferred to the new date that was agreed with the tour operator. Regarding the Self-hotel, the modification of the time period of the contract results in the re-declaration of the pricing of room types for a different time period.

A Thesis	× +		Contract Updated Successfully						×	-	٥	×	ſ
$\leftrightarrow$ $\rightarrow$ C (i) localhost	4200/userDashboard/createCor	itract		ОК		0 <sub>2</sub>	Q	Ŀ	\$	٠		3 :	
Menu	Tour Contracts CRL	JD Fung	200.000										
Home	_		Contract Details	×				_	_				
Hotel Management	Contract Serial Number	Tour O			Contract Functions					Action			
Hotel Specifics	1	Leonida	From					1	• Edit		Delete		
Room Type Operations			24/03/2023								_		
Room Operations	3	SE	То		View Contract Types				* Edit		Delete		
Availability			28/03/2023	Ö									
📻 Reservation System													
Reg Check In / Check Out				× Close 🖌 Update									
2 Customer Operations													
Tour Operator Operations													
🖌 Housekeeping													
😍 Statistics													
🟺 admin1 👻													

Figure 39 Update Contract

#### Contract Module Error Messages

The user is alerted with an error message as shown in Figure 40 if an attempt is made to create a new contract that contains the same tour operator, the same date range, or overlapping dates with another contract.

A Thesis	× +		Cant create contract because there is another of	ontract for same tour				~	-	C	ð
$\leftrightarrow$ $\rightarrow$ C (i) localhost	4200/userDashboard/createCor		operator which contains overlapping dates			2 <sub>E</sub>		\$	*		٠
Menu	Tour Contracts CR	JD Fung		ок	_						
Home			Contract Details	×					<u> </u>		
🖄 Hotel Management	Contract Serial Number	Tour Op			Contract Functions				Action	ı	
Hotel Specifics	1	Leonida	Tour Operator		• View Contract Types			Edit	T	Dele	ete
Room Type Operations			Leonidas Tours From							_	
Room Operations	3	SE	24/03/2023		View Contract Types			Edit	ũ	Dele	ete
Availability											
Reservation System			то								
			30/03/2023								
Reck In / Check Out											
28 Customer Operations				× Close + Add							
+ Tour Operator Operations											
of Housekeeping											
C Statistics											
🏺 admin1 👻											

Figure 40 Error Creating Contract With Same Or Overlapping Dates

### 4.3.6 Reservation Module

The admin can choose the New Reservation option from the sidebar in order to create new reservations after the corresponding contracts were created. Admin can then choose the Add Reservation button (in the upper right corner) and enter the required data in the form as shown in Figure 41 which are the tour operator name, reservation name, contact phone, and arrival and departure date. After adding the reservation by clicking the Add button at the bottom of the form, the admin will get the corresponding message.

A Thesis	× +	Reservation Created Successfully!			× -	o ×
$\leftrightarrow$ $\Rightarrow$ C (i) localhost 4	4200/userDashboard/makeReservation		ок		🔤 Q 🖻 🖈 🔝	🖬 🏝 🗉
Menu	Reservation CRUD Function					
Home		Reservation Details	×			
😥 Hotel Management	Reservation Serial Number			om To	Reservation's Type Functions	Action
Availability		Tour Operator				
By Room Number		Leonidas Tours				
		Reservation's Name				
By Room Type						
Reservation System		Contact Phone				
New Reservation		691111111				
Ro Check In / Check Out		From				
2 Customer Operations		24/03/2023				
+ Tour Operator Operations		То				
		28/03/2023				
🚱 Statistics						
		×close	+ Add			
🟺 admin1 +						

Figure 41 Error Creating Contract With Same Or Overlapping Dates

Now the admin can edit, add, or remove reservations from the list as shown below in Figure 42. Also, we see that the table now has the Add Reservation Type and View Reservation Types functionalities which are represented, respectively, in Figures 43 and 44. In this example, two reservations were created, one for Self-hotel and one for a tour operator.

$\rightarrow$ <b>C</b> (1) localhost:42	200/userDashboard/makeR	teservation				Q3	◎ ૯ ☆ 🕈 🗖 单
Menu	Reservation CRU	D Functions					+ Add Reservation
🕂 Home							
🖄 Hotel Management	Reservation Serial Number	Tour Operator Name	Reservation's Name	From	То	Reservation's Type Functions	Action
Hotel Specifics	1	Leonidas Tours	Leonidas Tours	2023-03-	2023-03-	+ Add Reservation Type	🖍 Edit
Room Type Operations				24	28	<ul> <li>View Reservation Types</li> </ul>	T Delete
Room Operations		SELF	John Doe				
Availability	3	SELF	John Doe	2023-03- 20	2023-03- 24	+ Add Reservation Type	na Edit
Reservation System						View Reservation Types	🛅 Delete
Check In / Check Out				1 » »»			
2 Customer Operations							
+ Tour Operator Operations							
S Housekeeping							
😍 Statistics							

Figure 42 List Of Reservations

#### Add Reservation Types

The Add Reservation Type option in the reservation table is shown in Figure 43. In order to add reservation types to a reservation, the admin must fill out the form with the relevant details, including the type of room, the number of rooms, the number of persons, the

number of children, the terms (Halfboard, Fullboard, Breakfast, No Meals). Three reservation types were created in this example, with two rooms of each type (si, db, and tr) and breakfast.

A Thesis	× +		Ο ιστότοπος localhost:4200 λέει Reservation Type Saved Successfully				~	-	٥	×
$\leftrightarrow$ $\rightarrow$ C (i) localhost	4200/userDashboard/makeR		Reservation type saved successfully			B <sub>E</sub> Q	፼ \$	*		3 8
Menu Home	Reservation CRU	D Functio	Reservation Type Details	ок						
	Reservation Serial	Tour Ope		×						
🖄 Hotel Management	Number	Nam	Room Type		Reservation's Type Functions			Act	ion	
Hotel Specifics	1	Leonidas	si		+ Add Reservation Type				Edit	
Room Type Operations Room Operations			Number Of Rooms		View Reservation Types			Di Di	elete	
Availability	3	SELF	2							
	Ŭ	022	Number Of Adults		+ Add Reservation Type					
Reservation System			1		View Reservation Types			D D	elete	
Check In / Check Out			Number Of Children							
22 Customer Operations			0							
Hour Operator Operations			Terms							
			Breakfast							
C Statistics										
				× Close + Add						
🏺 admin1 👻										

Figure 43 Add Reservation Types to A Reservation

### View Reservation Types

As depicted in Figure 42, the admin must click the View Reservation Types option to view the types added to each contract. From there, the admin can change or remove the reservation types from the list by selecting the appropriate button as shown in Figure 44.

A Thesis	×	+									~	-	٥	I	×
$\leftrightarrow$ $\rightarrow$ <b>C</b> (i) localhost/	l200/user	Dashboard/makeRe	servation					<u>G</u> g	Q	Ŀ	\$	*		•	
Menu		rvation CRUF													
Home Re	servat	tion Type CR	JD Function	ons											
🕰 Hotel Management												Ac	tion		
Hotel Specifics	Id	Number Of Rooms	Room Type	Number Of Persons	Number Of Children	Terms	Action						Edit		
Room Type Operations Room Operations	1	2	si	1	0	Breakfast	<b>Zedit</b> Delete								
Availability	2	2	db	2	0	Breakfast	Edit 🛅 Delete					-	Edit		
Reservation System	з	2	tr	3	0	Breakfast	🖍 Edit 🛅 Delete					D 🗊			
Check In / Check Out															
Customer Operations															

Figure 44 View Reservation Types

### Reservation Module Error Messages

Figure 45 shows the error message that the admin may receive if he tries to create or update a reservation without first creating a corresponding contract (same tour operator,

same arrival and departure dates) and Figure 46 shows the error message in case the admin attempts to book more rooms than are available during a specific date range.

A Thesis	× +			Ο ιστοτοπος localnost:4200 λεει						
$\boldsymbol{\leftarrow} \rightarrow \mathbf{C}$ () localhost	4200/userDashboard/makeR	eservation		There is no contract created for requested reserva Type Availability! Please update corresponding co	ntract first, in (Tour	ଦ୍ଧୁ ତ୍	⊮ ☆	*	•	) :
Menu	Reservation CRU	D Functio	ns	Contracts -> New Tour Contract) section and you reservation later!	can update your					
ome Home	_	_	Reservation Details		ок					
Hotel Management	Reservation Serial Number	Tour Ope Nam	Reservation's Name		Reservation's Type Function	ons		Ac	tion	
Hotel Specifics	1	Leonidas	Leonidas Tours		+ Add Reservation Typ				Edit	
Room Type Operations			Contact Phone		View Reservation Type				elete	
Room Operations	3	SELF	6911111111							
	5	JEL	From		+ Add Reservation Typ				Edit	
+ Reservation System			24/03/2023	•	View Reservation Type View Reservation Type	bes			elete	
Check In / Check Out			То							
Customer Operations			30/03/2023	•						
Housekeeping										
Statistics				× Close 🖌 Update						
🟺 admin1 🝷										

Figure 45 There is no corresponding contract error message

A Thesis	× +		Collision detected at date 2023-03-24 where there are another 0 rooms available				×	-	٥	×
$\leftrightarrow$ $\rightarrow$ C (i) localhost4	200/userDashboard/makeRe	servation			ē,	Q	@ ☆	) *		<b>3</b> E
Menu	Reservation CRU	Functio	ОК						d Reserv	
Home			Reservation Type Details							
🖄 Hotel Management	Reservation Serial Number	Tour Ope Nam		Reservation's Type Functions				A	ction	
Hotel Specifics	1	Leonidas	Room Type si	+ Add Reservation Type					Edit	
Room Type Operations Room Operations			Number Of Rooms	View Reservation Types					Delete	
Availability	3	SEL	10	+ Add Reservation Type					Edit	
Reservation System			Number Of Adults	View Reservation Types					Delete	
Ro Check In / Check Out			Number Of Children							
2 Customer Operations			0							
Hour Operator Operations			Terms							
			Breakfast							
Statistics										
			× Close / Update							
🟺 admin1 +										

Figure 46 There is no availability for given dates error

#### 4.3.7 Check-In Operations Module

Figure 47 below shows the Check-In Board where the admin can see the arrival list by current date or by selecting a date using the previous and next buttons located at the top right of the Module. Also, we notice that the status of the reservation is Pending. By pressing the View Reservation Types button, the admin can see the list of check-ins for each reservation according to the room type as shown in Figure 48.

A Thesis	×	+						∨ - Ø X
$\leftrightarrow$ $\rightarrow$ C (i) localhost4								■ < @ ☆ ⇒ ■ ≗ :
Menu	Ch	eck In Board						
ome 🕂 Home						🚡 Daily Cha	rge	← 2023-03-24 →
		Reservation Serial Number	Tour Operation Name	Reservation's Name	From	То	Otatus	Actions
		Reservation Serial Number	Tour Operator Name	Leonidas Tours	2023-03-24	2023-03-28	Status	
Reservation System		1	Leonidas Tours	Leonidas Tours	2023-03-24	2023-03-28	Pending	• View Reservation Types
Check In / Check Out								
🏺 admin1 🝷								



A Thesis	×	+							~	- 0 ×
$\leftrightarrow$ $\rightarrow$ C (i) localh	iost:4200/us	erDashboard/						<u>∎</u> ⊝	፼ \$	* 🖬 🛎 🗄
Menu	~									
ome Home	Fill In C	Customer	Informatio	n					* 23	-03-24 🔁
🕮 Hotel Management									- 1	
Availability	Id	Number Of Rooms	Room Type	Number Of Persons	Number Of Children	Terms	Action		eser	vation Types
Reservation System	1	2	si	1	0	Breakfast	Fill In Customer Info			
Check In Operations	2	2	db	2	0	Breakfast	Fill In Customer Info			
Check Out Operations	з	2	tr	3	0	Breakfast	Fill In Customer Info			
Tour Operator Operations	4							÷		
🖌 Housekeeping										
🏺 admin1 👻										



#### Fill In Customer Info

By selecting the Fill in customer info button, the admin can fill in the form required to fill in the customer's details to check in as shown in Figure 49. These details are divided into two sections, the required and the non-required. This happens to allow a quick check-in, while the non-required data that was not completed can be added later to the Customer Module as we will see below. The required details are first name, last name, contact phone, email, and passport. The non-required details are the country, city, address, and zip code. With the Show/Hide Customer Non-Required Info option, the user can hide and display the nonrequired information. The room number field is a dropdown that automatically displays the available rooms by number.

A Thesis	× +	Ο ιστότοπος localhost:4200 λέει		~	-	o ×
$\leftrightarrow$ $\rightarrow$ C (i) loca	alhost:4200/userDashboard/checkInOut	Ckeck In was Successfull	Bg ■	ବ ଜ 🏚	) * C	1 🔺 E
Menu	Fill In Customer Information	ОК		*		<u> </u>
Home				··· 023	3-03-24	
🕰 Hotel Management	Show/Hide Reservation Type In	fo				
Availability	Room Number				_	_
📻 Reservation System	10			Rese	rvation Typ	bes
	#Customer 1 (Required)					
Check In / Check O	Firstname			_		
Check In Operations	Kiriakos			_		
Check Out Operations	LastName			_		
28 Customer Operation	Kalkanis					
+ Tour Operator Operati	Contact Phone			_		
🖌 Housekeeping	693333333			_		
Catistics	Email			_		
	kiriakoskalkanis@gmail.com					
	Passport			_		
	abcd123efg			_		
	Show/Hide Customer Non Requ	uired Info				
🟺 admin1 -		Le Check In				

Figure 49 Check-In Customer Form

Once all customers have checked in, each reservation type is considered completed. For example, the type with Id = 1 in Figure 48 will be considered complete after two check-ins are done, one for each room, the type with Id = 2 will be considered complete when two customers check in for each room, and the type with Id = 3 will be considered complete once all three check-ins for each room are done. When all required check-ins have been completed, the Fill In Customer Info Button is disabled because the reservation types are considered complete as seen in Figure 50 and the reservation's status automatically turns from "Pending" to "Checked In," as shown in Figure 51 below.

A Thesis	×	+								
$\leftarrow \rightarrow C$ (i) localhost:4200	)/use	rDashboard/c	heckInOut:					<u>G</u> e	ର ଜ	🖄 🛊 🖬 🚢 E
Menu										23-03-24 🗖
Home Fill In	ו C	ustomer	Informatio	n						23-03-24
🕮 Hotel Management										
Availability		Number Of Rooms	Room Type	Number Of Persons	Number Of Children	Terms	Action			eservation Types
Reservation System	1	2	si	1	0	Breakfast	Fill In Customer Info	k Ins		
Check In Operations	2	2	db	2	0	Breakfast	Fill In Customer Info     View Chec	k Ins		
Check Out Operations	3	2	tr	3	0	Breakfast	Fill In Customer Info     View Chec	k Ins		
Tour Operator Operatio	4								•	
J Housekeeping										
C Statistics										
🏺 admin1 -										

Figure 50 Complete Check-Ins

A Thesis		(+)						
$ \rightarrow$ C (i) localho	st:4200/u	ser Dashboard/checkInOut						🖩 Q 🖻 🖈 🖿 😩
Menu	Ch	eck In Board						
🕂 Home	01					🗟 Daily Cl	harge	← 2023-03-24 →
		Reservation Serial Number	Tour Operator Name	Reservation's Name	From	То	Status	Actions
		1	Leonidas Tours	Leonidas Tours	2023-03-24	2023-03-28	Checked In	
+ Reservation System			Econidad Found	Economic Tours	2020 00 24	2020 00 20	onconce in	View Reservation Types
Check In / Check Out								
🥃 admin1 -								

Figure 51 Arrival Status Changed From Pending To Checked In

### View Check-Ins

By pressing the View Check-Ins button for each type as shown in Figure 50 above, the admin can see which customers have checked in as shown in Figure 52 below.

A Thesis X	+						∨ – Ø X
$\leftrightarrow$ $\rightarrow$ C (i) localhost:4200/us	erDashboard/checkInOut						획 Q 순 ☆ 🖈 🖬 😩 🗄
Menu C'							
Home	Reservation Type	Check Ins					<b>*</b> <sup>←</sup> 2023-03-24 →
🖄 Hotel Management							tions
Availability	Check In Id	Room Number First M	ame Last Name	Contact Phone	Email	Passport	
Reservation System	7	220 Adam	Abraham	698888888	adamabra@gmail.com	sdfjk89wfd	View Reservation Types
Reck In / Check Out	8	220 Adriar	Allan	6912121212	alanad@gmail.com	sofdf934jg	
Check In Operations	9	220 Alexa	der Alsop	6913131313	alexaalsop@gmail.com	sd34456565	
Check Out Operations	10	240 Conno	r Avery	6914141414	conavery@gmail.com	fdktj9wrdn	
Customer Operations	11	240 Joe	Berry	6915151511	joberry@gmail.com	sdrj50g0h5	
Tour Operator Operations	12	240 Joshu	a Burgess	6918181818	joshburgess@gmail.com	dkfjg94gj9	
✓ Housekeeping							
G Statistics							
🏺 admin1 -							

Figure 52 View Check-Ins Per Room Type

## Daily Charge

As seen in Figure 51 at the top of the application there is an option for Daily Charge. This is a procedure that the admin must do at the end of each day after all the check-ins have been completed in order to calculate the overnight expenses for each tour operator or hotel customer if the reservation concerns Self-Hotel reservations. There are 3 cases of messages that the admin can receive regarding the daily charge option:

- If the admin has not made a daily charge for any date that includes customers in the hotel as shown in Figure 53.
- If the admin has successfully carried out the daily charge operation as shown in Figure 54.
- If the admin has carry out the daily charge option before all the necessary check ins for all reservations have been completed as shown in Figure 55.

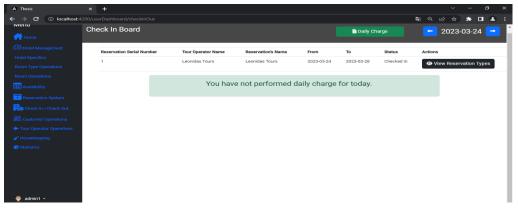


Figure 53 Daily Charge Has Not Carried Out

A Thesis	×	+							~	- 0	∍ ×
$\leftrightarrow$ $\rightarrow$ C (i) localhos	<b>t</b> :4200/use	rDashboard/checkInOut						⊈େର୍	e 🕈	* 🗆	<b>▲</b> :
Menu	Che	ck In Board				Bo	aily Charge		2023-	12 24	
🕂 Home							iny charge		2023-	J3-24	
		Reservation Serial Numbe	 our Operator Name	Reservation's Name	From	То	Status	Actions			
		1	eonidas Tours	Leonidas Tours	2023-03-			_		-Non Ton	
								@ Vi	ew Reserv	ation Type	8
			Varia	ave performed	والمتابية والمعام	. for to day					
			You n	ave performed	ually charge	e for today	•				
Reck In / Check Out											
🏺 admin1 👻											



A Thesis	×	(+)										~	-	٥	×
$\leftrightarrow$ $\Rightarrow$ C (i) localhost4										୍କ ପ୍		\$	*		
Menu	Ch	eck In Board													Â
🕂 Home	Cil	eck in board						🖹 Daily Ch	arge	-	2	023-0	J3-24	1 🔁	
🐼 Hotel Management		Reservation Serial Nun	ber	Tour Operator Name		Reservation's Name	From	То	Status	Actio	ns				
Hotel Specifics		1		Leonidas Tours		Leonidas Tours	2023-03-24	2023-03-28	Checked In						- 1
Room Type Operations										త	view	Reserv	ation I	ypes	
Room Operations															
Availability				The daily	y cha	irge has perforn	ned but it's	incomplete							
∓ Reservation System															
Check In / Check Out															
Customer Operations															
+ Tour Operator Operations															
🖌 Housekeeping															
😍 Statistics															- 1
🏺 admin1 -															
															*

Figure 55 Incomplete Daily Charge

### Overbooking

Figure 56 illustrates how the system permits overbooking. Due to the frequent cancellations and hotels' constant need to sell every available room, it is a widely used strategy in the hospitality sector. Of course, the person using the program should be careful and completely aware of the availability so that there are no issues.

A Thesis	× +			~	-	٥	×
$\leftrightarrow$ $\Rightarrow$ $\mathbf{C}$ $\oplus$ lo	alhost 4200/userDashboard/checkInOut	<b>G</b> g		\$	*	1 1	:
Menu	Fill In Customer Information		×				^
Horne     Horne     Availability     Hotel Management     Availability     Reservation dyster     Check in / Check in     Check in / Check     Check in / Check     Check in     Check in     Check out     Check     Check in     Check out     Check     Check in     Check     Check	Show/Hide Reservation Type Info Room Number #Customer 1 (Required) Firstname Enter Customer's FirstName Enter Customer's LastName Contact Phone Enter Customer's ContactPhone Enter Customer's Enail		F	teserv	D3-24 ation T	/pes	
🏺 admin1 -	Passport Enter Customer's Passport Show/Hide Customer Non Required Info No rooms has left for room type si at requested date 2023-03-24						l

Figure 56 Overbooking

### 4.3.8 Availability Module

The admin has the option of viewing the availability by room type as shown in Figure 57 or by room number as shown in Figure 58 by selecting from the sidebar the Availability Section and then choosing Availability By Room Type or Availability By Room Number respectively. The admin can also see which customers have checked in to each room by hovering in room blocks.

	200/userDashb	bard/avai	lability	утуре																<b>4</b> 8 (	2 B	☆		
u R	oom Type A	vailab	ility B	oard																				
ome																								
otel Management																								
ailability	Types															far 2023								
om Number		20/03	21/03	22/03	23/03	24/03	25/03	26/03	27/03	28/03	29/03	30/03	31/03	01/04	02/04	03/04	04/04	05/04	06/04	07/04	08/04	09/04	10/04	
om Type	si	2	2	2	2	2	2	2	2	2	2	2	2	2	2	2	2	2	2	2	2	2	2	
servation System	db	2	2	2	2	2	2	2	2	2	2	2	2	2	2	2	2	2	2	2	2	2	2	
leservation	tr	2	2	2	2	2	2	2	2	2	2	2	2	2	2	2	2	2	2	2	2	2	2	
heck In / Check Out	4	-	~	-	-	-	-	-	-	-	~	~	~	~	-	-	~	~	~	-	~	~	~	
stomer Operations																								
*T Ir Operator Operations	he number in table	fields refe	ers to the	number	r of avai	lable roo	ms per (	date.																
operator operations								«« «	1	2 3	4	5	13											
rekeeping																								
isekeeping																								
usekeeping tistics																								

Availability By Room Type

Figure 57 Availability By Room Type

#### Availability By Room Number

lenu	Room Availabi	ility Bo	bard																					
Home																								_
	Room Number															far 2023 -								
		20/03	21/03	22/03	23/03	24/03	25/03	26/03	27/03	28/03	29/03	30/03	31/03	01/04	02/04	03/04	04/04	05/04	06/04	07/04	08/04	09/04	10/04	
	10																							
	20																							
Check In / Check Out	120																							
	140																							
	220																							
								Adam Al Adrian A																
	240							Alexande																
	-																						÷	
	Reserved Rooms						G		1 4	2 3	4 5		13											
													10											

Figure 58 Availability By Room Number

### 4.3.9 Additional costs for extra services

The admin has the option to charge additional costs for extra services per room and customer. To perform this action, he should go to the Room Module and select the Add Pricing button that is placed in the list next to each room as shown in Figure 29 above in 5.3.3 Room Module. Figure 59 depicts the charging of additional services. The customer field is a dynamically updated dropdown that displays the customers who have rented a specific room. After the admin selects the customer to charge, he can then add the price to the price field, fill in the description about the service purchased and select the Charge button. Then, a corresponding message is sent that the charge was successfully made.

A Thesis	× +		The amount was successfully entered							~	-	I	3	×
$\leftrightarrow$ $\rightarrow$ C (i) localhost	t 4200/userDashboard,	/roomOperations		ок			20	) Q		\$	*		۹	
Menu	Rooms CRUI	D Functions												
			Customer Pricing Details	×										
	Room Id	Description				Ac	tion							
	3	Back View	Room Number		🕜 Edit	Add F	Pricing		🗊 Del	ete				
			220						_	=				
	4	Back View	Customers		🖌 Edit	Add F	Pricing		🖬 Del	ete				
	5	Front View	Alexander Alsop		🖍 Edit	Add F	Pricing	ī	🖬 Del	ete				
	6	Front View	Price		✓ Edit	Add F	Pricing		🖬 Del	oto				
	0	FIGHT VIEW	30		- Lun		neing		j Dei	ete				
	7	Back View	Description		🖍 Edit	Add F	Pricing		🖬 Del	ete				
			3 x Gin tonic											
			×	Close + Charge										
🏺 admin1 👻														

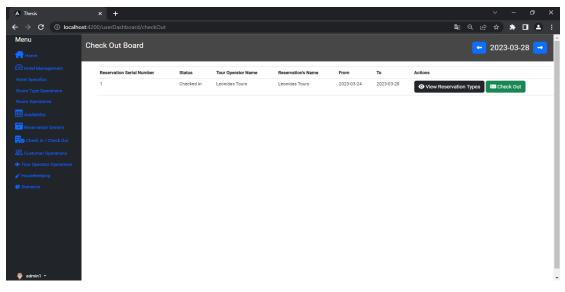
Figure 59 Charge Additional Costs

## 4.3.10 Check Out Operations

### Tour operators' Customers Use Case

Customers who visit the hotel and have made a reservation through a tour operator are only charged for the extra services since they have already paid the tour operator who is responsible for the overnight stay costs.

Figure 60 below shows the Check-Out Board where the admin can see the departure list by current date or by selecting a date using the previous and next buttons located at the top right of the Module. Also, we notice that the status of the reservation remains Checked In. By pressing the View Reservation Types button, the admin can see a list of the reservation types of the reservation as shown in Figure 61.



#### Figure 60 Check-Out Board

A Thesis	×	+									$\sim$	-	٥	×
$\leftrightarrow$ $\rightarrow$ C (i) localho	st:4200/user[								₫g	ର ଜ	\$	* 0		:
Menu	Che											0000		
ome Home	Res	servati	on Types								ZUZ	3-03-28	· -	
Difference Hotel Management														
Hotel Specifics Room Type Operations		Id	Number Of Rooms	Room Type	Number Of Persons	Number Of Children	Terms	Action		Types	🖽 Che	eck Out		
Room Operations		1	2	si	1	0	Breakfast	View Check Out Rooms						
Reservation System		2	2	db	2	0	Breakfast	View Check Out Rooms						
Check In / Check Out		3	2	tr	3	0	Breakfast	View Check Out Rooms						
Customer Operations														
Tour Operator Operations														
🚯 Statistics														
🏺 admin1 👻														

Figure 61 View Reservation Types To Check Out

Then by pressing the Check-Out Rooms button located next to each reservation type as shown in Figure 61 above, the admin can see a list of rooms that must be checked out on the specific date as shown in Figure 62 below.

A Thesis X -	+												~	-	٥	I	×
← → C ① localhost:4200/user[										<b>e</b> g		ß.	☆	*		•	
Menu Che																	
Che Che	eck O	ut Rooms											023		28		
Detel Management											T						
Hotel Specifics	#Id	Reservation Id	Room Number	Room Type	Number OfAdults	Customer 1	Customer 2	Customer 3	Action		Types	T a	Che	ck Out			
Room Type Operations Room Operations	7	1	220	3	tr	Adam Abraham	Adrian Allan	Alexander Alsop	Preview Receipt		Jbea		- One		1		
Availability	10	1	240	3	tr	Connor Avery	Joe Berry	Joshua Burgess	Preview Receipt								
Reservation System																	
	Back																
+ Tour Operator Operations																	
😍 Statistics																	
🏺 admin1 👻																	

Figure 62 List Of Rooms To Check Out

Then by selecting the Preview Receipt button, the admin can make a preview of all customer receipts that belong to the selected room. Receipts are generated dynamically for each user and can be printed if needed by clicking the "Generate Receipt" option as shown in Figure 63 below.

A Thesis X +		∨ – Ø ×
← → C ③ localhost:4200/userDashboard/checkOut		¤ < ⊵ ☆ 🔺 🖬 🛎 :
Menu	Total: €0	
Home.		← 2023-03-28 →
A Hotel Management		
Hotel Specifics		
Room Type Operations		Types E Check Out
Room Operations	Receipt #. 3	
. III Availability	RESERVE_IT Created: 2023-03-28	
Reservation System	"BEST RMS EXPERIENCE" Due: 2023-03-28	
Check In / Check Out	Country: Greece Full Name : Alexander Alsop	
윤은 Customer Operations	City: Sparta Address : ,	
🕂 Tour Operation Operations	Address: Menelaoy 300, 23100	
✓ Housekeeping	Check In Date: 2023-03-24 Passport : sd34456565 Check Out Date: 2023-03-28 Email : alexaalsop@gmail.com	
Statistics	Check Out Date: 2023-03-28 Email: alexaalsop@gmail.com Phone: 6913131313	
	Services Price	
	3 x Gin tonic (2023-03-24) €30	
	Total: €30	
🗑 Generate Receipt (3)		
🐳 admin1 *		

Figure 63 Preview Receipts

The reservation expenses can then be seen in advance by clicking the Check Out button in Figure 60. The Check Out / Payment button, which can be seen in Figure 64, must be pressed in order to check out the reservation. Then we notice in Figure 65 that the status of the reservation has successfully changed to "Checked Out" from "Checked In".

A Thesis	× +						Y	- 0	×
$\leftrightarrow$ $\rightarrow$ C (i) localho	ost:4200/userDashboard/checkOut					ୟ ହେ ଜ	*	• • •	3 :
Menu	Check Out Board			_					
ome Home	oneck out board		Self Check Out	×			202	3-03-28	
🖾 Hotel Management	Reservation Serial Number	Status		-1	То	Actions			
Hotel Specifics	1	Checked I	Total Price 30		2023-03-28			_	
Room Type Operations			50	1		View Reservation Types	🖽 Che	ck Out	
Room Operations									
Availability			× Close E Check Out / Payment						
📻 Reservation System									
Ro Check In / Check Out									
Customer Operations									
+ Tour Operator Operations									
✓ Housekeeping									
Statistics									
🏺 admin1 👻									

Figure 64 Expenses Preview & Checkout

A Thesis	×	+								×	-	٥	×
$\leftrightarrow$ $\rightarrow$ C (i) localhost4								<b>≊</b> ∃ Q		\$	*	•	
Menu	Ch	eck Out Board									~~~~		
🕂 Home	Chi								2	023-	03-2	B 🔁	
		Reservation Serial Number	Status	Tour Operator Name	Reservation's Name	From	То	Actions					
		1	Checked Out	Leonidas Tours	Leonidas Tours	2023-03-24	2023-03-28						- I
			onconce out	Econdo Todro	Econdad roard	2020 00 24	2020 00 20	O View Reservation	n Typ	bes	💷 Ch	eck Out	41
Reservation System													
👯 Check In / Check Out													
													- 1
													- 1
🟺 admin1 🝷													

Figure 65 Checked Out Reservations

#### Hotel Customers Use Case

Guests who visit the hotel and have made a reservation through the hotel are charged for both hotel extras and overnight expenses. The person who made the reservation is the obligated customer who is responsible for covering overnight expenses. Figure 66 depicts the receipts that are generated for a customer who has made a reservation through the hotel, in which case he is charged for overnight stays while also being charged for extra purchased services. The rest of the process to check out remains the same as shown in Figure 64.

RESERVE_IT     "BEST RMS EXPERI		RESERVE_IT	
Country: Greece City: Sparta Address: Menelaoy 300, 23100 Check In Date: 2023-03-20 Check Out Date: 2023-03-24	Full Name : John Doe Address : America, New York Fifth Ave, 7949 Passport : sdklf9sdk3 Email : herbwra@mail.com Phone : 6854545454	Country: Greece City: Sparta Address: Menelaoy 300, 23100 Check In Date: 2023-03-20 Check Out Date: 2023-03-24	Full Name : John Doe Address : America, New York Fifth Ave, 7949 Passport : sdklf9sdk3 Email : herbwra@mail.com Phone : 6854545454
Services	Price		Price
4 x Drambuie (2023-03-20)	€50	1 si No Meals , (Per Room Per Ni	ght). €200
	Total: €50	1 db No Meals , (Per Room Per N	light). €280
			Total: € 480

Figure 66 Extra Services & Overnight Stays Receipts

## 4.3.11 Check Out Tour Operators Board

Figure 67 below shows the Check-Out Board where the authorized user can see the departure list that includes tour operators either by current date or by selecting a date using the previous and next buttons located at the top right of the Module. By pressing the Check Out button, the user is transferred to the credit system where the specific tour operator can either pay off the whole debt or pay off a part of it. If any part of the amount is not paid, it remains in the account of the specific tour operator. Figure 68 below depicts an example of a full payout.

A Thesis	× +					~ - Ø ×
$\leftrightarrow$ $\rightarrow$ C (i) localhost	4200/userDashboard/tourOperatorsCheckOut				Bg Q	🖻 🖈 🕈 🖬 😩 🗄
Menu		<b>-</b> -				
ome Home	Check Out Tour Operator Boa	ard				← 2023-03-28 →
	#Reservation Serial Number	Tour Operator Name	Reservation's Name	From	То	Actions
	1	Leonidas Tours	Leonidas Tours	2023-03-24	2023-03-28	🖼 Check Out
Check In / Check Out						
👼 admin1 <del>-</del>						
*						

Figure 67 List Of Tour Operators To Check-Out

A Thesis	× +	Payment was successful				~ - ø ×
$\leftrightarrow$ $\rightarrow$ C $\odot$ localhost	4200/userDashboard/tourOperatorsCheck0		ок		9. Q	e 🛪 🖈 🖬 😩 E
Menu		Ť				
ttomu	Check Out Tour Operator I	Tour Operator Credit	×			← 2023-03-28 →
C Hotel Management	#Reservation Serial Number	Total Price		From	То	Actions
Hotel Specifics	1	1880		2023-03-24	2023-03-28	Check Out
Roam Type Operations		Credit Price				
Room Operations		1880				
Reservation System			× Close 🛛 🖼 Payment			
SE Customer Operations						
Tour Operator Operations						
# Housekeeping						
de Statistica						
🏺 admin1 +						

Figure 68 Full Payout

## 4.3.12 Statistics Module

By choosing the Statistics Module from the sidebar and choosing a year from the dropdown menu, the authorized user can view stats through bar charts like revenue and visitors per month and year as shown in Figures 69 and 70 respectively.

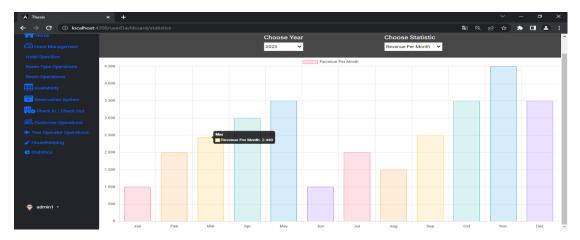


Figure 69 Revenue Per Month And Year Statistic

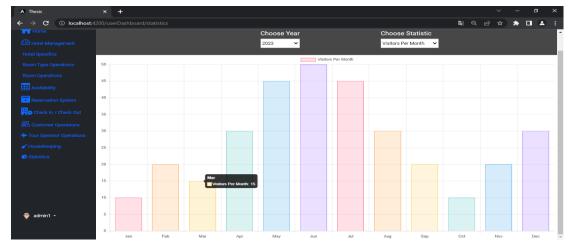


Figure 70 Visitors Per Month And Year Statistic

## 4.3.13 Customer Module

By selecting the Customer Section from the sidebar, the admin can view customer details and edit them. There is also a filter to display customers in ascending or descending order as well as a search bar as seen in Figure 71.

$\leftrightarrow$ $\rightarrow$ $\mathbf{C}$ (i) localhost	az ooyaserDa	ishboard/custor	nero						<b>2</b> ∂ Q	lê 🖈 🏞	
Menu	Custo	mer CRUD	Functions				A				
💏 Home	-		1								
		ending 🗸	1								
	Id	Firstname	LastName	Passport	ContactPhone	Email	Country	City	Address	Zip Code	Action
Reservation System	7	Adam	Abraham	sdfjk89wfd	6988888888	adamabra@gmail.com					🖌 Edit
Check In / Check Out	8	Adrian	Allan	sofdf934jg	6912121212	alanad@gmail.com					🖍 Edit
	9	Alexander	Alsop	sd34456565	6913131313	alexaalsop@gmail.com					/ Edit
	2	Allie	Grater	dfgnk4knsd	694444444	aliegrater@gmail.com					🖍 Edit



## 4.4 Housekeeping Staff Use Case Scenario

When a user with Housekeeping Staff privileges logs in to the system he is redirected to Housekeeping Module. As we can see in Figure 72, most of the features are blocked in the sidebar because he has limited options in contrast to admin.

## 4.4.1 Housekeeping Module

The housekeeping staff has the option to see a donut graph with the percentages of clean, dirty, and needing inspection rooms. When the staff is cleaning or inspecting the rooms they can select the toggle button shown in the list of rooms in Figure 72. The donut graph is updated dynamically.

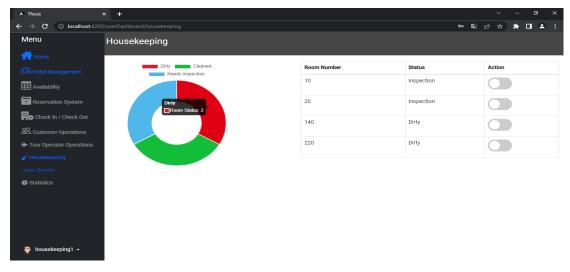


Figure 72 Housekeeping Module

## 4.4.2 Room Status Update

As shown below in Figure 73, the housekeeping staff also has the option to update the room status through the Room Module.

A Thesis	× +					~	-	ť	3	×
$\leftrightarrow$ $\Rightarrow$ $\mathbf{C}$ () localhost:420	0/userDashboard/roomOperation				୦⊷ ଘିଃ	@ ☆	) *		٠	
Menu	Rooms CRUD Fun	ctions								
🕂 Home		Type Details	×		_	_				
🖄 Hotel Management	Room Id			Room Type			Action			
Hotel Specifics	3	Room Number	_	si			🎤 Edi			
Room Type Operations		220								
Room Operations	4	Туре		si			🖋 Edi			
Availability	5	tr 🗸		db			🎤 Edi	t		
Reservation System	6	Description	_				A.5.4	5		
Check In / Check Out	0	Back View		db			🖋 Edi			
	7			tr			🎤 Edi	t		
Customer Operations		Status								
Tour Operator Operations		Dirty								
🖌 Housekeeping			_							
Statistics		× Close 🖌 Upda	te							
🏺 housekeeping1 👻										

Figure 73 Update Room Status

## 4.5 Bar / Restaurant Staff Use Case Scenario

When a user with Bar / Restaurant Staff privileges logs in to the system he is redirected to Room Module. As we can see in Figure 74, users with Bar / Restaurant Staff privileges as well as users with Housekeeping Staff privileges have limited capabilities in contrast to admin. Figure 74 depicts the charging of additional services. The customer field is a dynamically updated dropdown that displays the customers who have rented a specific room. After the user selects the customer to charge, he can then add the price to the price field, fill in the description about the service purchased and select the Charge button.

### 4.5.1 Room Module – Charge Additional Services

A Thesis	× +		∨ – Ø ×
$\leftrightarrow$ $\rightarrow$ C (i) localhost:420	0/userDashboard/roomOperatio		아 핵 순 ☆ 🖨 🖬 🛎 🗄
Menu	Rooms CRUD Fun	ctions	
Home		Customer Pricing Details	
🖾 Hotel Management	Room Id		Action
Hotel Specifics	3	Room Number	🖽 Add Pricing
Room Type Operations		10	
Room Operations	4	Customers	E Add Pricing
Availability	5	Richard Watson	📾 Add Pricing
Reservation System	6	Price	E Add Pricing
Ro Check In / Check Out		Add pricing	
Customer Operations	7	Description	🖾 Add Pricing
Customer Operations     Tour Operator Operations		Register the products	
Housekeeping			
Statistics		× Close + Charge	
Statistics			
👼 barista1 👻			

Figure 74 Extra Service Charge On Room And Customer

## 4.6 User Profile

🏺 admin1 -

All user roles by selecting the Profile option at the bottom of the sidebar have privileges to view and modify their account information such as username, password, and email as shown in Figure 75 below.

← → C ③ localhost:4200/userDashboard/profile			07	₫g	ବ୍	Ŀ	☆	*	=1 I	•	•
Menu	Account Details									_	
Home K	Account Details User ID	1								1	
C Hotel Management	Username	admin1 🖌									
Hotel Specifics	Role	ROLE_ADMIN									
Room Type Operations Room Operations	Email	admin1@gmail.com 🖌									
	Password										
Reservation System		•									
Ro Check In / Check Out											
28 Customer Operations											
✤ Tour Operator Operations											
✓ Housekeeping	·		_	_	_	_	_	_	_		
Statistics											
Profile											
Sian out											

Figure 75 User Profile

# 5 Customized Web Service

In this section, the customized web service support provided for the communication and sale of rooms will be analyzed. More specifically, a communication protocol was created for continuous communication and booking rooms through a booking application. The following endpoints are provided for communication:

- 1. bookingEngineReservations/getBookingAppAvailability
- 2. bookingEngineReservations/saveReservation

The first endpoint provides availability and the second accepts and stores the reservations that have been made through the booking application. The above endpoints are public so they can be used by external applications. Calling the first endpoint returns a JSON file of the structure shown in Figure 76 which includes the number of rooms according to their type and their availability per date.

```
E
4
    Ŧ
5
          {
            "available": 2,
6
            "date": "2023-03-21",
7
            "roomName": "Room Si",
8
9
            "roomPrice": 70.0,
10
            "type": "Si"
11
          },
12
          {
            "available": 2,
13
            "date": "2023-03-22",
14
            "roomName": "Room Si",
15
            "roomPrice": 70.0,
16
            "type": "Si"
17
18
          },
19
          {
            "available": 2,
20
            "date": "2023-03-23",
21
            "roomName": "Room Si",
22
            "roomPrice": 70.0,
23
            "type": "Si"
24
25
          },
```

#### Figure 76 Get Availability Endpoint

The information about room pricing per night is also provided. Calling the second endpoint returns a JSON file of the structure shown in Figure 77 which includes information about reservation such as check-in date, check-out date, reservation status, customer info, total price, payment status, and information about reservation types such as room type, number of rooms, number of children, number of adults and nutrition plan.



Figure 77 Save Reservation Endpoint

As shown in Figure 78, the available hotels of the booking application are shown, where the hotel that appears in the list is the hotel that uses the specific PMS. Then, as seen in Figure 79, the user selects a single room for the dates 2023-03-22 to 2023-03-26. All room availability data shown in the image are updated dynamically based on the customized web service.

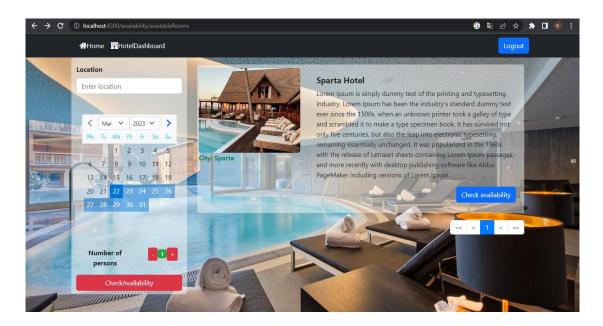


Figure 78 Available Hotels Booking System

### Master Thesis – Kalkanis Kyriakos

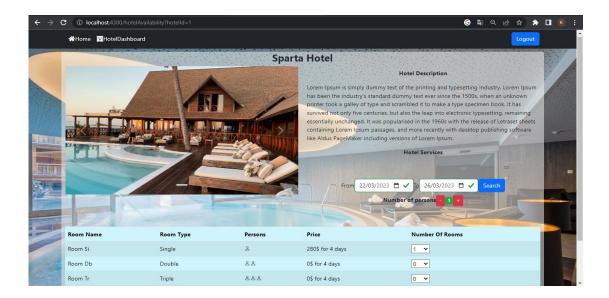


Figure 79 Available Rooms Of Hotel Booking System

Then, in Figure 80 below, the form that the user must fill in with his personal details as well as the payment options can be seen. Finally, Figure 81 shows that the reservation from the side of the booking application was successful.

← → C ① localhost:4300/reser				-26&nights=4&selectedRooms=1&selectedRooms=0 G 🗟 Reservation Form	<ul> <li>e ☆ </li> <li>• • • • • • • • • • • • • • • • • • •</li></ul>
	A				
				John	
				Last Name	
	Check in	Check out	and the second s	Doe	
				Phone Number	
TRACTORIAL PROPERTY OF				699999999	
	Number Of Ni	ghts		Email	
Married Street and Street and Street	4			johndoe@gmail.com	
				Go back to Form Proceed To Payment	
	You chose				
	1 x single room				
Company of the second s					
	Price				
	1 x single room €2				
	Total Price €280.0	0		Pay in the hotel	
				Pay in the notei	
				PayPal	
		alle 1 man		All the Money	
	UIII IIIIIIIIIIIIIIIIIIIIIIIIIIIIIIIII	my have		🔚 Χρεωστική ή πιστωτική κάρτα	
		A		the my amornipally not PayPal	
		9		CompleteReservation	

### Figure 80 Payment Booking System

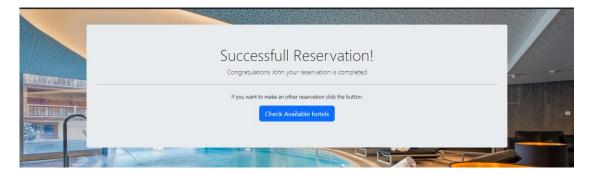


Figure 81 Successful Reservation Booking System

In Figure 81 below, the list of reservations can be seen and it can be observed that the last reservation is the reservation received from the booking application. Finally, Figure 82 illustrates the reservation types of the received reservation.

Menu	Reservation CRUD F	unctions		+ Add Re						
	Reservation Serial Number	Tour Operator Name	Reservation's Name	From	То	Reservation's Type Functions	Action			
	1	Leonidas Tours	Leonidas Tours	2023-03-24	2023-03-28	+ Add Reservation Type	pes 📝 Edit 📄 Delete			
	3	SELF	John Doe	2023-03-20	2023-03-24	+ Add Reservation Type	pes <b>Fedit</b> Delete			
	10	SELF	dfgd	2023-03-22	2023-03-26	+ Add Reservation Type OView Reservation Type	pes 🖊 Edit 📋 Delete			
Reservation System	19	bookingApp	John Doe	2023-03-22	2023-03-26	+ Add Reservation Type	pes 🖊 Edit 🗃 Delete			
			«« «	1 » »:	•					
🟺 admin1 👻										

Figure 82 List of Reservations

$\leftrightarrow$ $\rightarrow$ C (i) localh	ost:4200/userD	)ashbo	ard/makeReserva	tion					2j	Q	i£ ☆	*		:
Menu			RUD Functio											
	Res	ervat	tion Type CRI	UD Functi	ons				×					
	Re									18		,	ction	
		Id	Number Of Rooms	Room Type	Number Of Persons	Number Of Children	Terms	Action				e Edit	💼 Delet	е
		18	1	si	1	0	FullBoard	🖊 Edit 🛅 Dele	ete	j		🕈 Edit	🛅 Delet	
							+ Ad	Id Reservation Type	Over Reservation Type	:5		e Edit	🗑 Delet	
		19	boo	okingApp	John Doe	2023-03-22 2		d Reservation Type	• View Reservation Type	es		e Edit	🗊 Delet	е
													_	
					66	c 1 > >>								
🐳 admin1 -														



Figure 84 below illustrates the communication architecture between the PMS application and the Booking application. More specifically, through the communication protocol that was created, the Booking app can request availability from the PMS through an http GET request. Also, the Booking application makes an http POST request to the PMS application when a new booking is made. With the architecture described above, the communication between the PMS and the Booking App was ensured in real time.

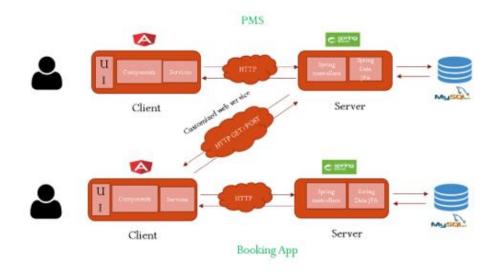


Figure 84 Architecture of customized web service support

## 6 Conclusion And Future Work

In this section, which is also the last of the work, the results obtained from the development of the PMS which was implemented as part of my master's thesis will be reported. Some functionalities that could be integrated into the PMS in future work will also be mentioned.

### 6.1 Conclusion

Modern PMS systems can contribute to the maximum in hotel units and the hotel industry in general either by acquiring a personal PMS that will provide special features or by using an already existing PMS service. Both options are sure to provide both easier hotel management and increased revenue.

The implementation of this work is not something completely original, but nevertheless, it provides some special features that could be useful in hotel units. The development of the PMS system, which was implemented as part of my master's thesis, offered me a lot of useful knowledge since I dealt with full stack development and of course, this was a wonderful experience.

Apart from making it simpler for hotel staff to carry out and manage their everyday tasks, the PMS implemented in this work also offers a communication protocol that can be used to interact with booking engines to book rooms and boost a hotel's revenue. Another advantage, as mentioned above in the work, is that the project is open source and anyone can use it or even modify it as they wish.

### 6.2 Future Work

The improvement of online applications and in general all systems is a need that is constantly increasing. To put it differently, the process of improving and adding new features never ends. Therefore, the same applies to the specific project where there are certainly important additions that could be incorporated as future work. The following are some additions for future work:

- Upgrading the user interface to make the application more user-friendly.
- Assignment of tasks to specific persons of the hotel staff.
- Adding a price list of extra hotel services.
- Integration communication with popular accounting applications.
- Addition of more features per user role.

# Master Thesis – Kalkanis Kyriakos

 Extension for the database to automatically create a new schema when a new hotel is registered.

# References

[1] Naik, Umesha & Shivalingaiah, D. (2009), Comparative Study of Web 1.0, Web 2.0 and Web 3.0. 10.13140/2.1.2287.2961, pp. 2-6.

[2] Kuuskeri, Janne. (2011), Experiences on a design approach for interactive web applications. 8-8, p. 1.

[3] Moyeenudin, H.M. & Shaik, Javed & R, Anandan & Narayanan, Kumar. (2018), Data management with PMS in hotel industry. International Journal of Engineering & Technology.
 7. 327. 10.14419/ijet.v7i2.21.12396, pp. 1-3.

[4] Krželj-Čolović, Z. i Cerović, Z. (2013), IMPLEMENTATION OF PROPERTY MANAGEMENT SYSTEM IN HOTEL INDUSTRY. DIEM, 1 (1), 0-0. Preuzeto s https://hrcak.srce.hr/161530, p. 2-7.

[5] Duhovnaya L., Holodtsova I. (2015), Innovative technologies in hotel businesses, DOI: 10.12737/7478, pp. 1-3.

[6] Bashynska I. et al. (2019), Sales tunnels in messengers as new technologies for effective Internet-marketing in tourism and hospitality, International Journal of Innovative Technology and Exploring Engineering, Volume-8 Issue-12, pp. 594-598. DOI: 10.35940/ijitee.L3470.1081219.

[7] Prokopenko O. et al. (2019), Digital-toolkit for promoting tourist destinations, International Journal of Innovative Technology and Exploring Engineering, 8(12), pp. 4982-4987. DOI:10.35940/ijitee.L3745.1081219.

[8] Trusova N. (2016), Systemic factors of projected financial potential of business entities, Economic Annals-XXI, 161(9-10), pp. 61-65.

[9] Stergiou and Farmaki, (2021), Ability and willingness to work during COVID-19 pandemic: perspectives of front-line hotel employees, pp. 1-2.

[10] Belias, Dimitrios & Papademetriou, Christos & Rossidis, Ioannis & Vasiliadis, Labros. (2020), Strategic Management in the Hotel Industry: Proposed Strategic Practices to Recover from COVID-19 Global Crisis. Academic Journal of Interdisciplinary Studies. 9. pp. 130 - 138. 10.36941/ajis-2020-0117.

[11] Gülmez, Mustafa & Ajanovic, Edina & Karayun, Ismail. (2015), CLOUD-BASED VS DESKTOP-BASED PROPERTY MANAGEMENT SYSTEMS IN HOTEL. The USV Annals of Economics and Public Administration. 15. pp. 160-168.

82

[12] Law, R., Leung, D., Au, N., & Lee, H. "Andy." (2013), Progress and Development of Information Technology in the Hospitality Industry: Evidence from Cornell Hospitality Quarterly. Cornell Hospitality Quarterly, 54(1), pp. 10–24. https://doi.org/10.1177/1938965512453199.

[13] Law, R., Buhalis, D. and Cobanoglu, C. (2014), "Progress on information and communication technologies in hospitality and tourism", International Journal of Contemporary Hospitality Management, Vol. 26 No. 5, pp. 727-750. https://doi.org/10.1108/IJCHM-08-2013-0367.

[14] Ruiz-Molina, ME., Gil-Saura, I. & Moliner-Velázquez, B. (2011), Does technology make a difference? Evidence from Spanish hotels. Serv Bus 5, pp. 1–12 https://doi.org/10.1007/s11628-010-0098-y.

[15] Law, R. and Jogaratnam, G. (2005), "A study of hotel information technology applications", International Journal of Contemporary Hospitality Management, Vol. 17 No. 2, pp. 170-180. https://doi.org/10.1108/09596110510582369.

[16] Williams, B. K., Sawyer, S. C., & Hutchinson, S. E. (1999), Using information technology.Boston: Irwin/McGraw-Hill, pp 1-3.

[17] Olifer, N., & Olifer, V. (2006), Computer networks: Principles, technologies and protocol for network design. West Sussex: John Wiley and Sons.

[18] Mohod, Niteen. (2020). Application Of Ict In Research, p.1.

[19] Ham, S., Kim, W.G., &Jeong, S. (2005), Effect of information technology on performance in upscale hotels. International Journal of Hospitality Management, 24(2), pp. 281-294. doi:10.1016/J.IJHM.2004.06.01. Hayley, T. (2016), Square confirms, people do not like those chip credit cards.

[20] Abir, Tanvir & Khan, Md Yusuf. (2022), Importance of ICT Advancement and Culture of Adaptation in the Tourism and Hospitality Industry for Developing Countries. 10.4018/978-1-7998-8165-0.ch003, pp. 33-36.

[21] Makiwa, J. (2018), Developing and validating an ICT adoption framework for SMES in developing countries: A case of Zimbabwe. Management Journal, 17(1), pp. 7–28.

[22] Hughes, K., & Moscardo, G. (2019), ICT and the future of tourist management. Journal of Tourism Futures, 5(3), pp. 228–240. doi:10.1108/JTF-12-2018-0072. [23] Kazandzhieva, Velina & Santana, Hristina & Prof, Assoc. (2019). E-tourism: Definition, development and conceptual framework, p. 332.

[24] Condratov, I. (2013). E-Tourism: Concept and Evolution. EcoForum, 2(1), pp. 58-61.

[25] Şoavă, G. & Bădică, A. (2008). Electronic tourism. Annals of University of Craiova -Economic Sciences Series, 2(36), pp. 657-662.

[26] Buhalis, D. (2003). eTourism: Information Technology for Strategic Tourism Management. London: Pearson (FT/Prentice Hall).

[27] Lee, H., Guillet D. & Law, R. (2013). An examination of the relationship between online travel agents and hotels a case study of choice hotels international and Expedia.com. Cornell Hospitality Quarterly, 54(1), pp. 95-107.

[28] Fountoulaki, P., Leue, M. & Jung, T. (2015). Distribution Channels for Travel and Tourism: The Case of Crete. In L. Tussyadiah & A. Inversini (eds.), Information and Communication Technologies in Tourism, Proceedings of the International Conference in Lugano, Switzerland, February 3 - 6, 2015, Springer, pp. 667-680.

[29] Kasavana, M.L. & Cahill, J.J. (2003), Managing Technology in the Hospitality Industry, Educational Institute, Lansing, MI, USA, p. 9.

[30] Bardi, James A. Hotel Front Office Management, 3rd Edition. (1970), pp. 97-102.

[31] Verma, Vaibhav & Thakur, Sheetal. (2020), Information and Communication Technological Amenities in the Hotel Industry. Test Engineering and Management. 83. pp. 647-658.

[32] Kimes, S. The evolution of hotel revenue management. *J Revenue Pricing Manag* 15, (2016), https://doi.org/10.1057/rpm.2016.27, pp. 247–251.

[33] Kokaz, Karolin & Murphy, Hilary & Murphy, Catherine. (2011), An investigation of data management and property management systems in hotels. Tourism and Hospitality Management. 17. 10.20867/thm.11.1.8, pp. 101-114.

[34] López-Ruiz, Denisse Ileana; Baeza-Gazca, Emiliano; Cantú-Flores, Katia María; Webber-Garza, Paulina; Arrambide-Leal, Eduardo Javier; et al. (2019), Diagnosis of information systems for the hotel sector at PuertoMorelos, pp. 1469-1474.

[35] Sultan, N. (2010), Cloud computing for education: a new dawn?. International Journal of Information Management, 30, pp. 109-16.

84

[36] Šimunić, Maja & Pilepić Stifanich, Ljubica & Perišić Prodan, Marina. (2018), THE LEVEL OF HOTEL RESERVATION SYNCHRONIZATION PROCESSES USING INFORMATION TECHNOLOGY TOOLS, pp. 4-6.

[37] Koh, Wei Shun, and Yana Mazwin Mohmad Hassim. 2021, "Hotel Reservation Management System". *Applied Information Technology And Computer Science* 2 (2): pp. 973-92. https://publisher.uthm.edu.my/periodicals/index.php/aitcs/article/view/5047.

[38] Darmowinoto, S. ., Hossain, S. R. ., & Astuti, P. (2022), Development of COVID-19 Isolation Facility Management System with Scrum Framework. Green Intelligent Systems and Applications, 2(2),https://doi.org/10.53623/gisa.v2i2.111, pp. 96–107.

[39] REGAINING REPUTATION: AUCKLAND LUXURY HOTELS A STAKEHOLDERS' PERSPECTIVES, https://doi.org/10.34074/rere.00110, p. 111.

[40] Adeyinka-Ojo, S., Lee, S., Abdullah, S.K. and Teo, J. (2020), "Hospitality and tourism education in an emerging digital economy", Worldwide Hospitality and Tourism Themes, Vol. 12 No. 2, pp. 113-125. https://doi.org/10.1108/WHATT-12-2019-0075

[41] S., Priyadharshini & Joy, R.Catherine. (2021). Design and Implementation of an Automated Hotel Management System. International Journal of Engineering and Advanced Technology. 10. pp. 37-42. 10.35940/ijeat.E2569.0610521.

[42] Koc, Hatice & Erdoğan, Ali & Barjakly, Yousef & Peker, Serhat. (2021). UML Diagrams in Software Engineering Research: A Systematic Literature Review. Proceedings. 74. 13.
10.3390/proceedings2021074013, p. 3.

[43] Tiwari, Raj & Srivastava, Arun & Bhardwaj, Garima & Kumar, Vinay. (2021). Exploiting
 UML Diagrams for Test Case Generation: A Review. pp. 457-460.
 10.1109/ICIEM51511.2021.9445383.

[44] Chiang, Roger & Barron, Terence & Storey, Veda. (1994). Reverse engineering of relational databases: Extraction of an EER model from a relational database. Data & Knowledge Engineering. 12. 107-142. 10.1016/0169-023X(94)90011-6, p. 114.

[45] L.Ruebbelke, AngularJS In Action. (2015), pp 4-5.

[46] C. Walls, Spring Boot in Action. (2016), pp. 1-4.

[47] Ohyver, Margaretha & Moniaga, Jurike & Sungkawa, Iwa & Subagyo, Bonifasius & Chandra, Ian. (2019). The Comparison Firebase Realtime Database and MySQL Database

85

Performance using Wilcoxon Signed-Rank Test. Procedia Computer Science. 157. pp. 396-405. 10.1016/j.procs.2019.08.231.